

Cochrane Database of Systematic Reviews

Mobile phone text messaging to improve medication adherence in secondary prevention of cardiovascular disease (Review)



Adler AJ, Martin N, Mariani J, Tajer CD, Owolabi OO, Free C, Serrano NC, Casas JP, Perel P.

Mobile phone text messaging to improve medication adherence in secondary prevention of cardiovascular disease.

Cochrane Database of Systematic Reviews 2017, Issue 4. Art. No.: CD011851.

DOI: 10.1002/14651858.CD011851.pub2.

www.cochranelibrary.com



TABLE OF CONTENTS

HEADER
ABSTRACT
PLAIN LANGUAGE SUMMARY
SUMMARY OF FINDINGS FOR THE MAIN COMPARISON
BACKGROUND
OBJECTIVES
METHODS
RESULTS
Figure 1
Figure 2
Figure 3
DISCUSSION
AUTHORS' CONCLUSIONS
ACKNOWLEDGEMENTS
REFERENCES
CHARACTERISTICS OF STUDIES
DATA AND ANALYSES
ADDITIONAL TABLES
CONTRIBUTIONS OF AUTHORS
DECLARATIONS OF INTEREST
SOURCES OF SUPPORT
DIFFERENCES BETWEEN PROTOCOL AND REVIEW
INDEX TERMS

[Intervention Review]

Mobile phone text messaging to improve medication adherence in secondary prevention of cardiovascular disease

Alma J Adler¹, Nicole Martin², Javier Mariani³, Carlos D Tajer⁴, Onikepe O Owolabi⁵, Caroline Free⁶, Norma C Serrano⁷, Juan P Casas², Pablo Perel⁸

¹Department of Non-communicable Disease Epidemiology, London School of Hygiene & Tropical Medicine, London, UK. ²Farr Institute of Health Informatics Research, University College London, London, UK. ³Department of Cardiology, Hospital El Cruce Néstor C. Kirchner, Florencio Varela, Argentina. ⁴Department of Cardiovascular Disease, Hospital de Alta Complejidad El Cruce, Florencio Varela, Argentina. ⁵Department of Epidemiology and Population Health, London School of Hygiene and Tropical Medicine, London, UK. ⁶Clinical Trials Unit, Department of Population Health, London School of Hygiene & Tropical Medicine, London, UK. ⁷Foundation Cardiovascular of Colombia, Bucaramanga, Colombia. ⁸Department of Population Health, London School of Hygiene & Tropical Medicine, London, UK

Contact address: Alma J Adler, Department of Non-communicable Disease Epidemiology, London School of Hygiene & Tropical Medicine, Keppel Street, London, WC1E 7HT, UK. alma.adler@lshtm.ac.uk.

Editorial group: Cochrane Heart Group.

Publication status and date: New, published in Issue 4, 2017.

Citation: Adler AJ, Martin N, Mariani J, Tajer CD, Owolabi OO, Free C, Serrano NC, Casas JP, Perel P. Mobile phone text messaging to improve medication adherence in secondary prevention of cardiovascular disease. *Cochrane Database of Systematic Reviews* 2017, Issue 4. Art. No.: CD011851. DOI: 10.1002/14651858.CD011851.pub2.

Copyright © 2017 The Cochrane Collaboration. Published by John Wiley & Sons, Ltd.

ABSTRACT

Background

Worldwide at least 100 million people are thought to have prevalent cardiovascular disease (CVD). This population has a five times greater chance of suffering a recurrent cardiovascular event than people without known CVD. Secondary CVD prevention is defined as action aimed to reduce the probability of recurrence of such events. Drug interventions have been shown to be cost-effective in reducing this risk and are recommended in international guidelines. However, adherence to recommended treatments remains suboptimal. In order to influence non-adherence, there is a need to develop scalable and cost-effective behaviour-change interventions.

Objectives

To assess the effects of mobile phone text messaging in patients with established arterial occlusive events on adherence to treatment, fatal and non-fatal cardiovascular events, and adverse effects.

Search methods

We searched CENTRAL, MEDLINE, Embase, the Conference Proceedings Citation Index - Science on Web of Science on 7 November 2016, and two clinical trial registers on 12 November 2016. We contacted authors of included studies for missing information and searched reference lists of relevant papers. We applied no language or date restrictions.

Selection criteria

We included randomised trials with at least 50% of the participants with established arterial occlusive events. We included trials investigating interventions using short message service (SMS) or multimedia messaging service (MMS) with the aim to improve adherence to medication for the secondary prevention of cardiovascular events. Eligible comparators were no intervention or other modes of communication.

Data collection and analysis

We used standard methodological procedures expected by Cochrane. In addition, we attempted to contact all authors on how the SMS were developed.

Main results

We included seven trials (reported in 13 reports) with 1310 participants randomised. Follow-up ranged from one month to 12 months. Due to heterogeneity in the methods, population and outcome measures, we were unable to conduct meta-analysis on these studies. All seven studies reported on adherence, but using different methods and scales. Six out of seven trials showed a beneficial effect of mobile phone text messaging for medication adherence. Dale 2015a, reported significantly greater medication adherence score in the intervention group (Mean Difference (MD) 0.58, 95% confidence interval (CI) 0.19 to 0.97; 123 participants randomised) at six months. Khonsari 2015 reported less adherence in the control group (Relative Risk (RR) 4.09, 95% CI 1.82 to 9.18; 62 participants randomised) at eight weeks. Pandey 2014 (34 participants randomised) assessed medication adherence through self-reported logs with 90% adherence in the intervention group compared to 70% in the control group at 12 months. Park 2014a (90 participants randomised) reported a greater increase of the medication adherence score in the control group, but also measured adherence with an event monitoring system for a number of medications with adherence levels ranging from 84.1% adherence to 86.2% in the intervention group and 79.7% to 85.7% in the control group at 30 days. Quilici 2013, reported reduced odds of non-adherence in the intervention group (Odds Ratio (OR) 0.43, 95% CI 0.22 to 0.86, 521 participants randomised) at 30 days. Fang 2016, reported that participants given SMS alone had reduced odds of being non-adherent compared to telephone reminders (OR 0.40 95% CI 0.18 to 0.63; 280 patients randomised). Kamal 2015 reported higher levels of adherence in the intervention arm (adjusted MD 0.54, 95% CI 0.22 to 0.85; 200 participants randomised).

Khonsari 2015 was the only study to report fatal cardiovascular events and only reported two events, both in the control arm. No study reported on the other primary outcomes. No study reported repetitive thumb injury or road traffic crashes or other adverse events that were related to the intervention.

Four authors replied to our questionnaire on SMS development. No study reported examining causes of non-adherence or provided SMS tailored to individual patient characteristics.

The included studies were small, heterogeneous and included participants recruited directly after acute events. All studies were assessed as having high risk of bias across at least one domain. Most of the studies came from high-income countries, with two studies conducted in an upper middle-income country (China, Malaysia), and one study from a lower middle-income country (Pakistan). The quality of the evidence was found to be very low. There was no obvious conflicts of interest from authors, although only two declared their funding.

Authors' conclusions

While the results of this systematic review are promising, there is insufficient evidence to draw conclusions on the effectiveness of text message-based interventions for adherence to medications for secondary prevention of CVD. Sufficiently powered, high-quality randomised trials are needed, particularly in low- and middle-income countries.

PLAIN LANGUAGE SUMMARY

Text messaging to help people suffering from heart disease adhere to medications

Review question

We reviewed the evidence about the effect of text messaging on medication adherence in people with heart disease. We found seven studies including 1310 participants.

Background

Worldwide, at least 100 million people suffer from heart disease. While there are numerous cost-effective treatments, the majority of these individuals are not taking the medications that they need to keep themselves from suffering more heart problems. One possible method of helping people with heart disease to take their medications is through the use of text message-based reminders.

Study characteristics

The evidence is current to November 2016. We found seven studies that compared using text messages to not using text messages, with follow-up ranging from one month to 12 months.

Key results

While the results of these studies appear promising that text messages can help people take their medicines, the studies were small and utilised very different methods and definitions. For that reason, we were not able to compile the findings of the studies. Most of the studies came from high-income countries, and were primarily conducted on men. No studies reported any bad side effects from using text messages. There was no obvious conflicts of interest from authors, although only two declared their funding.

Quality of the evidence

The quality of evidence from these studies was very low. Additional high-quality studies on the use of text messages for encouraging people suffering from heart disease to take their medication regularly are needed, particularly in low- and middle-income countries.

Patient or population: patients with established arterial occlusive events

Setting: hospital/cardiac rehabilitation facility **Intervention:** mobile phone text messaging

Comparison: no intervention or other modes of communication

Outcomes	Impact	№ of participants (studies)	Quality of the evidence (GRADE)
Adherence to treatment	Six out of seven trials showed a beneficial effect of mobile phone text messaging for medication adherence. One trial showed an improved adherence score for the control group compared to the intervention group (smallest and shortest trial)	(7 RCTs)	⊕○○○ VERY LOW ¹²³

GRADE Working Group grades of evidence

High quality: We are very confident that the true effect lies close to that of the estimate of the effect

Moderate quality: We are moderately confident in the effect estimate: The true effect is likely to be close to the estimate of the effect, but there is a possibility that it is substantially different

Low quality: Our confidence in the effect estimate is limited: The true effect may be substantially different from the estimate of the effect

Very low quality: We have very little confidence in the effect estimate: The true effect is likely to be substantially different from the estimate of effect

¹ Downgraded one level of evidence due to unclear or high risk of bias for all studies in at least one domain.

² Downgraded one level of evidence due to inconsistent reporting of outcome.

³ Downgraded one level of evidence due to imprecision of the results in one study and different direction of effect in another study.

BACKGROUND

Description of the condition

Worldwide, there are an estimated 13 million deaths due to coronary heart disease or stroke each year, and 80% of these deaths occur in low- and middle-income countries (Lozano 2012). It is estimated that approximately three times as many people will suffer non-fatal cardiovascular events and that each year 35 million people have an acute coronary or cerebrovascular event. Worldwide, at least 100 million people are thought to have prevalent cardiovascular disease (CVD) (Chambless 1997; WHO 2002; Yusuf 2011). This population has a five times greater chance of suffering a new cardiovascular event than people without known CVD (Kerr 2009).

Secondary CVD prevention is defined as action aimed to reduce the probability of recurrence of a cardiovascular event in patients with known atherosclerotic CVD. There are two main aspects to secondary CVD prevention: risk factor management and medications. Drug interventions (such as antiplatelet therapy, angiotensin-converting enzyme (ACE) inhibitors/ angiotensin receptor blockers (ARBs), beta-blockers and statins) have been shown to be cost-effective in reducing the risk of subsequent fatal and nonfatal cardiovascular events in patients with established atherosclerotic cardiovascular diseases and are recommended in international guidelines (ESC 2012; Smith 2011; WHO 2003a).

Unfortunately there is a well-documented knowledge-practice gap in the implementation of these proven cost-effective interventions. For example, the Prospective Urban Rural Epidemiology (PURE) study reported that in low- and middle-income countries up to 75% of patients with known CVD are not using even one recommended medication (Yusuf 2011). Even in high-income countries, adherence to recommended treatments remains sub-optimal. A cross-sectional survey of 12 European countries showed only 26% of patients on antihypertensives achieving control of hypertension and less than 31% of patients on lipid-lowering medication achieving cholesterol control (Kotseva 2010). It has been shown that a considerable proportion of cardiovascular events could be attributed to poor adherence, with 9% of cardiovascular events in Europe attributed to poor adherence(Chowdhury 2013). It is estimated that good adherence may be associated with a 20% lower risk of CVD and a 35% reduction in all-cause mortality (Chowdhury 2013). This evidence-practice gap might be influenced by different factors, including health system issues such as lack of accessibility and affordability; treatment complexity; or patients' non-compliance with recommendations (Nieuwlaat 2013). In order to influence non-compliance there is a need to develop scalable and cost-effective behaviour-change interventions.

The global number of mobile phone subscribers is estimated at nearly seven billion (ICT 2014). Even in low- and middle-income countries the penetration rate of mobile phones is estimated to be 90% (ICT 2014). The widespread ownership of mobile phones and the possibility of automation leads to a potential to deliver behaviour-change interventions to large numbers of people at low cost. Mobile phone interventions are a potentially promising means to deliver messages to increase medication adherence. The use of mobile devices such as phones to support the delivery of medical care is commonly referred to as mHealth.

How the intervention might work

Mobile phone text messages have been shown to improve medication adherence for a variety of conditions including HIV (Sharma 2012). The development of messages should follow some theoretical framework, and text messages should be developed specifically for the target population and intervention (Abroms 2015). Text messages as an intervention are relatively cost-effective and quick, and do not require that the intended audience need to search for information as it is delivered to them (Douglas 2013). Two recent systematic reviews addressed the question of using mobile phones for all types of medication adherence (Anglada-Martinez 2015; Park 2014b). The majority of studies found significant improvement in medication adherence through the use of text messages. Overall, few adverse events have been reported with mobile phone text messaging; however, potential rare adverse effects such as road traffic crashes may occur.

Why it is important to do this review

While there is a great deal of enthusiasm for mHealth interventions among researchers and policy makers, there is still limited evidence for its effectiveness (Free 2013). Systematic reviews have recently been conducted on adherence to medications and reported promising results (Anglada-Martinez 2015; Park 2014b; Thakkar 2016); however, to date no systematic review has been conducted evaluating specifically the effect of mobile phone text messaging on secondary CVD prevention. Furthermore, no review has examined how text messages are created, and if short message service (SMS) are tailored based on individual patient characteristics, and if some patients benefit more than others from interventions. Mobile phone text messaging is of particular interest in low- and middle-income countries because of wider accessibility of mobile phones with text-messaging capabilities than smart phones.

Description of the intervention

OBJECTIVES

To determine whether mobile phone text messaging is effective in enhancing adherence to recommended medication in patients with established arterial occlusive events.

METHODS

Criteria for considering studies for this review

Types of studies

We only included randomised controlled trials (RCTs). We included studies reported as full text, those published as abstract only, and unpublished data.

Types of participants

We included participants with established arterial occlusive events, including coronary artery disease, cerebrovascular artery disease, peripheral artery disease, and atherosclerotic aortic disease, for whom antiplatelet, blood pressure lowering medications and lipid-lowering medications are recommended. We included all studies regardless of where the patients were enrolled (community or clinic). We only included studies where at least 50% of participants had established cardiovascular disease (CVD).

Types of interventions

We included trials comparing interventions using short message service (SMS) or multimedia messaging service (MMS) to improve adherence to secondary cardiovascular prevention interventions. We compared mobile phone messaging with no intervention, and also with other modes of communication (for example, face-to-face, postal letters, or phone calls). We did not exclude studies based on how the text messages were developed, or if they were one way versus two ways. We only included trials that included adherence, but we also included trials that included both adherence and lifestyle modifications.

Types of outcome measures

Primary outcomes

- 1. Adherence to treatment (any definition used in trials)
- 2. Fatal cardiovascular events
- 3. Non-fatal cardiovascular events (coronary heart disease (CHD), revascularisation, stroke)
 - 4. Combined CVD event (fatal or non-fatal events)

Secondary outcomes

- 1. Surrogate outcomes according to the different interventions recommended for secondary prevention including low-density lipoprotein (LDL)-cholesterol for the effect of statins, blood pressure for antihypertensive drugs, heart rate for the effect of beta blockers, urinary 11-dehydrothromboxane B2 for the antiplatelet effects of aspirin.
- 2. Adverse effects including self-reported road traffic crashes and repetitive thumb strain

Search methods for identification of studies

Electronic searches

We identified relevant studies through systematic searches of the following bibliographic databases on 7 November 2016.

- 1. Cochrane Central Register of Controlled Trials (CENTRAL, Issue 10 of 12, 2016) in the Cochrane Library
- 2. MEDLINE in-Process & Other Non-Indexed Citations and MEDLINE (OVID, 1946 to 7 November 2016)
- 3. EmbaseE Classic and Embase (OVID, 1947 to 4 November 2016)
- 4. Conference Proceedings Citation Index Science (CPCI-S) (1990 to 4 November 2016) on Web of Science (Thomson Reuters)

The Cochrane sensitivity-maximising RCT filter was applied to MEDLINE (Ovid) and adaptations of it to the other databases, except CENTRAL (Lefebvre 2011). The search strategies are shown in Appendix 1. We searched all databases from their inception to the present, and imposed no restriction on language of publication.

We also

conducted a search of ClinicalTrials.gov (www.ClinicalTrials.gov) and the World Health Organization's International Clinical Trials Registry Platform (ICTRP) (http://apps.who.int/trialsearch/) on 12 November 2016. The search terms used are shown in Appendix 1.

We additionally searched for the clinical trial registry numbers of identified ongoing studies on 14 January 2017 to see if their status had changed and results had been published.

Searching other resources

We checked reference lists of all included primary studies and reviewed relevant systematic reviews and meta-analyses (Anglada-Martinez 2015; Chow 2016; de Jongh 2012; Ershad Sarabi 2016; Hamine 2015; Misono 2010; Sahu 2014b; Thakkar 2016; Vodopivec-Jamsek 2012) for additional references.

Data collection and analysis

Selection of studies

Two of four review authors (AJA, LF, NM, NS) independently screened titles and abstracts for inclusion of all identified potential studies and decided to retrieve the full-text copies or to discard them. If there were any disagreements, a third author arbitrated (PP or JPC). We retrieved full-text study reports/publications and two of three review authors (AJA, NM, NS) independently screened the full text and identified studies for inclusion. We resolved any disagreement through discussion. If necessary, a third person (PP or JPC) arbitrated. We identified and excluded duplicates and collated multiple reports of the same study so that each study, instead of the report, is the unit of interest in the review. We completed a PRISMA flow diagram and 'Characteristics of excluded studies' table.

Data extraction and management

We used a data collection form to extract study characteristics and outcome data previously piloted on at least one study in the review. Two of three review authors (NM, OO, AJA) extracted study characteristics from included studies. We extracted the following study characteristics.

- 1. Methods: study design, total duration of study, study setting, withdrawals, and date of study.
- 2. Participants: number, mean age, age range, gender, condition, diagnostic criteria, smoking history, inclusion criteria, and exclusion criteria.
- 3. Interventions: intervention, comparison, concomitant medications, excluded medications, how text messages were developed, behaviour-change technique, time from arterial occlusive event, if SMS was personalised.
- 4. Outcomes: primary and secondary outcomes specified and collected, and time points reported.
- 5. Notes: funding for trial, and notable conflicts of interest of trial authors.

We resolved disagreements by consensus or by involving a third person (PP or JPC). One review author (AJA) transferred data into the Review Manager 5 (RevMan 2014) file. We double-checked that data were entered correctly by comparing the data presented in the systematic review with the study reports.

Assessment of risk of bias in included studies

Two of four review authors (CT, JM, AJA, NM) independently assessed risk of bias for each study using the criteria outlined in the *Cochrane Handbook for Systematic Reviews of Interventions* (Higgins 2011). We resolved any disagreements by discussion. We assessed the risk of bias according to the following domains.

- 1. Random sequence generation.
- 2. Allocation concealment.

- 3. Blinding of participants and personnel.
- 4. Blinding of outcome assessment.
- 5. Incomplete outcome data.
- 6. Selective outcome reporting.
- 7. Other biases including industry funding.

We graded each potential source of bias as high, low or unclear and provided evidence from the study report together with a justification for our judgement in the 'Risk of bias' table. We summarised the 'Risk of bias' judgements across different studies for each of the domains listed. Where information on risk of bias relates to unpublished data or correspondence with a trialist, we noted this in the 'Risk of bias' table.

When considering treatment effects, we took into account the risk of bias for the studies that contributed to that outcome.

In addition to routine risk of bias, we also undertook to understand bias in the creation of the SMS. To obtain more information about how the text messages were written, we contacted all authors to request the following information.

- 1. Is the SMS intervention a reminder?
- 2. Did the authors describe the process to construct the content of the text messages?
- 3. Did they evaluate causes for non-adherence in the target population?
- 4. Were psychological theories used to develop the messages to target the identified behavioural determinants of non-adherence?
- 5. Were behaviour-change techniques employed to develop the messages?
- 6. Were different text messages developed according to participants' characteristics?

Assessment of bias in conducting the systematic review

We conducted the review according to this published protocol and reported any deviations from it in the Differences between protocol and review section of the systematic review.

Measures of treatment effect

We planned to analyse dichotomous data as odds ratios or risk ratios with 95% confidence intervals and continuous data as mean difference or standardised mean difference with 95% confidence intervals. If it had been applicable, we would have entered data presented as a scale with a consistent direction of effect.

We would have narratively described skewed data reported as medians and interquartile ranges.

Unit of analysis issues

We did not include any cluster-randomised trials. We did not carry out meta-analysis because of the heterogeneity of the included studies with respect to their methods, population and outcome measures. Therefore, we did not have any unit of analysis issues.

Dealing with missing data

We contacted investigators to verify key study characteristics and obtain missing numerical outcome data where possible (e.g. when a study was identified as abstract only).

Assessment of heterogeneity

The included trials were too heterogeneous in methods, population and outcome measures to pool the data in a meta-analysis. We therefore described the studies narratively.

Assessment of reporting biases

We did not assess reporting bias with a funnel plot as we included only seven studies which were too heterogenous to pool in a metaanalysis.

Data synthesis

We did not undertake meta-analyses as the included studies were too heterogeneous in their methods, population and outcome measures. Should more studies become available in future updates of this review which enable meta-analyses, we will use a randomeffects model as we would still expect some degree of heterogeneity.

'Summary of findings' table

We created a 'Summary of findings' table using the following outcome: adherence to treatment. We used the five GRADE considerations (study limitations, consistency of effect, imprecision, indirectness, and publication bias) to assess the quality of a body of evidence as it relates to the studies for the prespecified outcome. We used methods and recommendations described in Section 8.5 and Chapter 12 of the *Cochrane Handbook for Systematic Reviews of Interventions* (Higgins 2011), using GRADEpro software. We justified all decisions to downgrade the quality of studies using footnotes and we made comments to aid the reader's understanding of the review where necessary.

Subgroup analysis and investigation of heterogeneity

We had planed to carry out the following subgroup analyses for the primary outcome.

- 1. The baseline arteriosclerotic cardiovascular' (ASCV) condition (i.e. coronary artery disease, cerebrovascular artery disease, peripheral artery disease, and atherosclerotic aortic disease).
 - 2. Age (non-elderly versus elderly, i.e. 64 or more years old).
- 3. According to the health system in the population background (universal health systems versus others).
 - 4. Income region (by World Bank income group).
- 5. Type of setting (private versus public, and rural versus urban).

- 6. Time of duration of the intervention (less than one year versus one year or more).
- 7. Time since cardiovascular event (less than one year versus one year to two years versus two years or more).
- 8. Frequency of text messages (daily versus other).
- 9. How text messages are developed (theory-based, validated, etc.).
- 10. If trials are text message only or text message plus phone calls.
- 11. By different measurements of adherence reported in the articles (for example MARS questionnaire, self-reported, pill recounts, etc.).

However, we were unable to undertake meta-analyses and therefore unable to conduct subgroup analyses. In future updates of this review, when more trials are available, we will re-examine the subgroup analysis.

Sensitivity analysis

We planned to conduct a sensitivity analysis for studies with a low risk of bias. As we were unable to undertake meta-analyses, no sensitivity analysis was done.

Reaching conclusions

We based our conclusions only on findings from the narrative synthesis of included studies for this review. We avoided making recommendations for practice, and our implications for research suggested priorities for future research and outlines the remaining uncertainties.

RESULTS

Description of studies

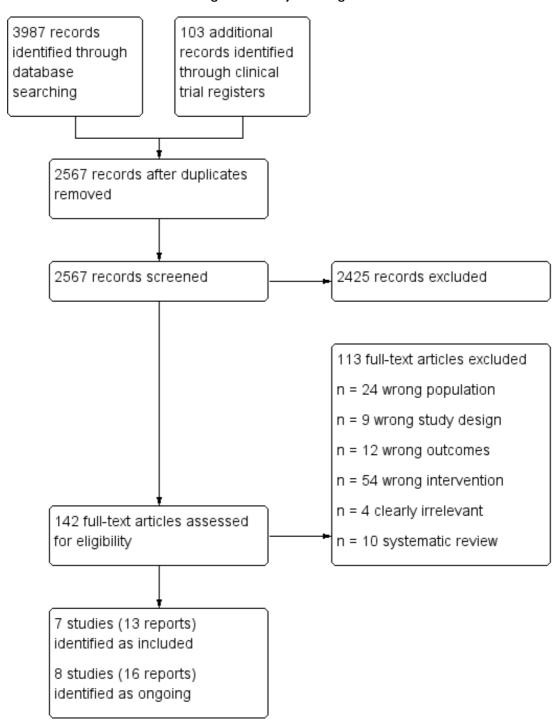
Results of the search

The search of the databases retrieved 3987 records. The search of the clinical trial registers retrieved an additional 103 records. After de-duplication, 2567 records remained for title and abstract screening which led to the exclusion of 2425 records. Therefore 142 records were assessed as full text. This lead to the exclusion of 113 records. Eight studies (16 references) were identified as ongoing and seven studies (13 references) were eligible for inclusion. A search for the clinical trial registry numbers of the eight ongoing studies revealed that three studies are completed but study results are not published yet (NCT01642355; NCT02354040; NCT02783287). One completed study is still classed as ongoing (Chow 2015) as contact with the author revealed that a sub-

analysis for medication adherence is planned. We also identified a published study protocol for one of the remaining ongoing studies (NCT01642355) and added this report.

The flow of studies through the process is shown in Figure 1.

Figure I. Study flow diagram.



Included studies

Details of the methods, participants, intervention, comparison group and outcome measures for each of the studies included in the review are shown in the Characteristics of included studies table.

We included seven studies (Dale 2015a; Fang 2016; Kamal 2015; Khonsari 2015; Pandey 2014; Park 2014a; Quilici 2013), which are heterogeneous in their methods, population and outcome measures. One study (Pandey 2014) was only available as abstracts, and despite attempts to contact the authors we were unable to obtain further information.

Participants

The sample size of included studies ranged from 34 (Pandey 2014) to 521 (Quilici 2013) with a total across all seven studies of 1310, of which 1225 completed follow-up.

All studies included participants with coronary heart disease except Kamal 2015, that reported on stroke. In detail, Dale 2015a included 80% participants with myocardial infarction, 7% with unstable angina and 13% with angina. Two studies included participants with acute coronary syndrome (Khonsari 2015; Quilici 2013), and two studies included participants with myocardial infarction (Pandey 2014; Park 2014a). One study included participants with chronic stable angina (Fang 2016). Participants in one study had undergone coronary stenting for acute coronary syndrome (Quilici 2013).

The mean age ranged from 53.6 years (Fang 2016) to 64 years (Quilici 2013).

All studies had over 70% males, with the exception of (Pandey 2014) that had 59% males, and Kamal 2015 that had 67.5% males.

Settings

Five studies recruited from hospitals (large metropolitan hospitals (Dale 2015a; Fang 2016), tertiary teaching hospital (Kamal 2015; Khonsari 2015), non-profit community hospital (Park 2014a). One study (Pandey 2014) was set in a cardiac rehabilitation facility. The setting of one study is unknown (Quilici 2013).

Five studies reported the country in which they took place (China (Fang 2016), New Zealand (Dale 2015a), Malaysia (Khonsari 2015), Pakistan (Kamal 2015), USA (Park 2014a)). The countries are not reported for two studies (Pandey 2014; Quilici 2013) but the affiliations of the authors suggest that one took place in France (Quilici 2013) and one in USA (Pandey 2014).

Development of SMS

Authors were emailed about how SMS were created. We were able to obtain responses from four studies (Dale 2015a; Khonsari 2015; Park 2014a; Kamal 2015) the responses are summarised in Table 1.

Two studies reported that the SMS was developed as a reminder to take their medications (Khonsari 2015; Park 2014a), and as a result no work was put into their development.

One study specified that the automated computer program from which the messages were sent was developed particularly for this study (Pandey 2014). Four other studies stated that an automated system was used (Dale 2015a; Kamal 2015; Park 2014a; Khonsari 2015), which can also be assumed for the remaining study but was not explicitly stated (Quilici 2013). In detail, Dale 2015a specified that "we created and refined the Text4Heart intervention through formative and pre-testing studies following the mHealth Development an Evaluation Framework" and "a SMS library of 503 messages has been developed. It is written in English at an appropriate reading level (RMS 800 Lexile: approximately age 13 years) tested using the Lexile Analyzer 2013 software program (MetaMetrics, Durham, NC, USA)." Park 2014a specified that "The primary intervention for this research study was based on Self-Efficacy Theory by Bandura. Briefly, this theory postulates that in one's capability to successfully perform certain behaviours influences level of motivation, affective states, and action (Bandura 1997)."

No study reported evaluating causes for non-adherence in the study. Dale 2015a and Khonsari 2015 reported on the psychological and behaviour-change techniques used in the development of their text messages (Table 1).

Three studies tailored the text messages to the participants' name (Dale 2015a; Khonsari 2015; Park 2014a). One study stated that the messages were personalised without providing further details (Quilici 2013). One study (Pandey 2014) did not provide information on whether or not the messages were tailored. No study detailed that text messages were tailored to individual patient characteristics. Two studies stated that bi-directional text messaging was required (Dale 2015a; Park 2014a). Participants were required to respond back to confirm receipt (Park 2014a) or send their step count, questions and feedback (Dale 2015a). One study stated that the formulation of the text messages were different every day (Quilici 2013).

Four studies provide details on the template texts used for the text messages (Dale 2015a; Pandey 2014; Park 2014a; Khonsari 2015). Dale 2015a, Kamal 2015, and Khonsari 2015 reported piloting the questionnaires before conducting the study; Fang 2016 did not discuss the method or timing of the SMS at all in the paper.

Interventions

Duration of the intervention ranged from 30 days (Park 2014a; Quilici 2013) to 12 months (Pandey 2014).

Daily text messages were sent in most studies (Khonsari 2015; Pandey 2014; Park 2014a; Quilici 2013). One study (Dale 2015a) sent daily text messages from week zero to 12 weeks, which were reduced in week 13 to week 24 to five messages a week. One study (Fang 2016) did not report on message frequency. Kamal 2015 stated that they were sent on "preset days of the week", and at particular times before each medication intake.

The control group was usual care in five studies (Dale 2015a; Kamal 2015; Khonsari 2015; Pandey 2014; Quilici 2013), text messaging for health education in one study (Park 2014a), and monthly phone calls in one study (Fang 2016). Usual care in Dale 2015a consisted of the standard outpatient cardiac rehabilitation program, involving education classes and supervised exercise.

Outcomes

All included studies measured adherence to medication. Quilici 2013 looked at aspirin adherence using self-reported adherence. Two studies (Pandey 2014; Khonsari 2015) measured the overall adherence to several prescribed medications. Pandey 2014 included participants on a once-daily regimen of aspirin, a betablocker, an angiotensin converting enzyme (ACE) inhibitor or angiotensin receptor blocker (ARB) and a statin using self-reported logs. Most participants in Khonsari 2015 were on five or more daily medications, adherence was measured using the Morisky Meidication Adherence Scale. One study measured adherence to antiplatelet and statin medications separately using both electronic pill bottles and self-reported adherence (Park 2014a). One study only looked at adherence to statins (Fang 2016). One study did not specify which medications the participants were taking and adherence was measured, but specified that it used self-reported medication adherence (Dale 2015a).

One study reported on fatal cardiovascular events (Khonsari 2015).

Two studies provided outcome data for our secondary outcome of blood pressure (Dale 2015a; Kamal 2015) and one study reported

on LDL cholesterol (Dale 2015a). Two studies reported on adverse events (Dale 2015a; Quilici 2013).

Four studies did not report on any of our secondary outcomes (Khonsari 2015; Pandey 2014; Park 2014a; Quilici 2013).

Funding

The source of funding was reported on in three studies - government body (Dale 2015a), no funding received (Khonsari 2015), and research materials from not-for-profit organisation but for-profit organisation provided use of the mobile Health manager platform (Park 2014a).

Excluded studies

Details of excluded studies which most closely missed the inclusion criteria can be found in the Characteristics of excluded studies table.

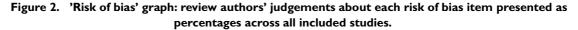
Ongoing studies

XX/

have identified eight ongoing studies (ACTRN12616000422426; Chow 2015; NCT01642355; NCT02336919; NCT02354040; NCT02783287; NCT02883842; NCT02888769). Five are from high-income countries (New Zealand, 330 participants, ACTRN12616000422426; Australia, 710 participants Chow 2015; USA, 400 participants NCT01642355; Canada, 75 participants NCT02336919, and 84 participants NCT02783287), one from a lower middle-income country (Pakistan, 200 participants NCT02354040), and two from an upper middle-income country (China, NCT02883842; NCT02888769). Details can be found in the Characteristics of ongoing studies table.

Risk of bias in included studies

Details are provided for each of the included studies in the 'Risk of bias' tables in Characteristics of included studies and in Figure 2 and Figure 3. Overall, studies were assessed as having high or unclear bias across multiple domains, and the quality was deemed to be very low (Summary of findings for the main comparison).



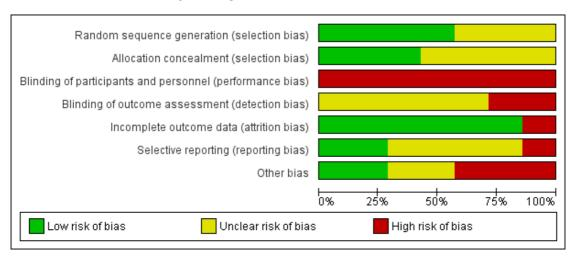



Figure 3. 'Risk of bias' summary: review authors' judgements about each risk of bias item for each included study.



Allocation

Four studies reported adequately on the random sequence generation and were therefore judged to be of low risk of bias in this domain (Dale 2015a; Fang 2016; Kamal 2015; Park 2014a). Three studies did not provide enough information and are therefore judged to be unclear risk of bias (Khonsari 2015; Pandey 2014; Quilici 2013).

Three studies reported adequately on allocation concealment and were judged to be of low risk of bias in this domain (Dale 2015a; Kamal 2015; Park 2014a). Four studies did not provide enough information and are therefore judged to be unclear risk of bias (Fang 2016; Khonsari 2015; Pandey 2014; Quilici 2013).

Blinding

While blinding of the participants is not possible with this intervention, blinding of outcome assessors could have been done. Two studies (Dale 2015a; Khonsari 2015) clearly state that no blinding occurred and are therefore at high risk of bias. Five studies (Fang 2016; Kamal 2015; Pandey 2014; Park 2014a; Quilici 2013) did not report on this domain and are therefore judged to be of unclear risk of bias.

Incomplete outcome data

Six studies had less than 8% loss to follow-up, comparable in intervention and control group, and were judged to be at low risk of incomplete outcome data. One study had 20% loss to follow-up and was considered to be at high risk of bias (Kamal 2015).

Selective reporting

For two studies we were able to access the trial protocol and all outcomes planned were also reported on (Dale 2015a; Kamal 2015). We therefore judged these studies to be of low risk of reporting bias. One study (Quilici 2013) was judged to be of high risk of bias in this domain as the data were minimal (published as a letter to the editor), and details within the report differed. The other four studies (Fang 2016; Khonsari 2015; Pandey 2014; Park 2014a) are of unclear risk of bias as we did not identify a protocol or trial registry entry to judge reporting bias.

Other potential sources of bias

Two studies were assessed as low risk of bias in this domain as they were funded by a government body (Dale 2015a) and clearly stated that no grant from any type of funding body has supported this trial (Khonsari 2015). Five studies have been judged to be at high (Pandey 2014; Park 2014a; Quilici 2013) or unclear (Fang 2016; Kamal 2015) risk of bias. Pandey 2014 is an abstract publication

only and no contact with authors was possible to clarify missing information, the funding source is unclear and differing details are provided in two abstracts. Similarly with Quilici 2013, for which the only source of information is a published letter to an editor in which the outcome data for self-reported non-adherence differs between the text and Figure 2. A for-profit organisation provided use of the mobile Health manager platform in Park 2014a.

Effects of interventions

See: Summary of findings for the main comparison Mobile phone text messaging to improve medication adherence in secondary prevention of cardiovascular disease

Primary outcomes

Adherence to treatment

All seven included studies (1310 randomised participants) reported on medication adherence. Due to the heterogeneity between the studies with respect to participants, methods and outcome measures, we did not pool the results in a meta-analysis but describe the results in narrative form.

Validated Survey measures

Five studies measured medication adherence with the Morisky Medication Adherence Scale (MMAS-8) (Dale 2015a; Fang 2016; Kamal 2015; Khonsari 2015; Park 2014a). MMAS-8 is a patientreported metric and validated tool that is widely used in adherence research. Unfortunately the studies presented the results in different ways, making it difficult to pool the studies. Dale 2015a, with a follow-up of six months and 116 participants analysed reports for the intervention group a "significantly greater medication adherence score (Mean Difference (MD) 0.58, 95% CI 0.19, 0.97; P=.004)". In particular, this was a MMAS-8 score of 7.3 (SD 0.9) for the intervention group and 6.8 (SD 1.2) for the control group at the six months follow-up. Fang 2016, had a three-arm design with SMS, SMS + micro letter, or telephone calls (followup of six months and 271 patients analysed) reported that participants given SMS alone had reduced odds of being non-adherent compared to telephone reminders (Odds Ratio (OR) 0.40 95% CI 0.18 to 0.63) and patients that had SMS + micro letter had the lowest odds compared to telephone reminders (OR 0.07, 95% CI 0.03 to 0.15). Kamal 2015 (200 participants, two-month follow-up) reported higher levels of adherence in the intervention arm (adjusted MD 0.54, 95% CI 0.22 to 0.85). Khonsari 2015 (62 participants) reported that "the risk of being low adherent [(score 3-8 according to Morisky 1986)] among the control group is 4.09 times greater than the intervention group (Relative Risk (RR) 4.09, 95% CI 1.82 to 9.18)" at eight weeks follow-up. The same study also reported end of follow-up at two months the low adherence was 16.1% in the intervention group and 58.1% in the control group. Park 2014a, with the shortest follow-up of 30 days and 28 participants analysed in each group, reported a baseline MMAS-8 score of 6.20 (SD 1.66) for the intervention group and 5.85 (SD 2.10) for the control group. At follow-up, the score had risen for both groups, but was higher for the control group at 6.73 (SD 1.49) than for the intervention group at 6.43 (SD 1.22) (no P value reported).

Objective Measures

In addition to the MMAS-8 score, Park 2014a used another measure to test for medication adherence. A Medication Event Monitoring System (opening of the two electronic pill bottles provided a time-stamp corresponding with medication self-administration) resulted in the following. Antiplatelet doses taken on schedule were 86.2% (SD 15.4) in the intervention group and 85.7% (SD 18.2) in the control group. For statins, 84.1% (SD 19.4) of doses were taken on schedule by the intervention group and 79.7% (SD 19.3) in the control group. The correct number of antiplatelet doses taken were 88.0% (SD 14.0) in the intervention group and 87.2% (SD 16.5) in the control group. For statins, 85.4% (SD 16.6) correct number of doses were taken in the intervention group and 81.3% (SD 16.4) in the control group.

Self-Reported Measures

Pandey 2014 assessed medication adherence in 33 participants with self-reported logs at 12 months. This resulted in 90% adherence in the intervention group compared to 70% in the control group (P < 0.0001).

At 30 days follow-up, data from Quilici 2013 self-reports differed between the text and Figure 2, but showed a higher adherence in the intervention group (96.4% (text)/97.2% (Figure 2)) than in the control group (93.6% (text)/92.8 (Figure 2). The OR for self-reported aspirin non-adherence as provided in the paper is 0.37, 95% CI 0.15 to 0.90, P = 0.02. The platelet testing confirmed this by showing a 94.8% adherence in the intervention group and 88.8% in the control group. The paper reported the OR for non-adherence as 0.43, 95% CI 0.22 to 0.86, P = 0.01.

Fatal cardiovascular events

One study reported two deaths due to acute coronary syndrome (ACS) complications, both in the control group (Khonsari 2015).

Non-fatal cardiovascular events (coronary heart disease (CHD), revascularisation, stroke)

No study reported this outcome.

Combined cardiovascular disease (CVD) event (fatal or non-fatal events)

No study reported this outcome.

Secondary outcomes

Low-density lipoprotein (LDL)-cholesterol for the effect of statins

One study (Dale 2015a) reported some evidence of a reduction of LDL cholesterol (mmol/L) in the intervention arm (adjusted MD at six months: -0.25, 95% CI -0.49 to 0.01, P = 0.053).

Blood pressure for antihypertensive drugs

Two studies reported on blood pressure. Dale 2015a reported no difference between arms for change in blood pressure (mmHg) (systolic blood pressure adjusted MD at six months 0.09, 95% CI -6.43 to 6.61, P = 0.98; diastolic blood pressure -0.24, 95% CI -3.86 to 3.38, P = 0.90). Kamal 2015 reported a slightly lower mean diastolic blood pressure in intervention group (MD 2.6 mmHg 95% CI -5.5 to 0.15).

Heart rate for the effect of beta blockers

No study reported this outcome.

Urinary 11-dehydrothromboxane B2 for the antiplatelet effects of aspirin

No study reported this outcome.

Adverse effects

No study reported repetitive thumb injury or road traffic crashes or other adverse effects as related to the intervention.

DISCUSSION

Summary of main results

In this review, we were only able to include seven trials with a small number of participants. The seven included trials were small, of variable length (one to 12 months), and heterogenous so we

were unable to pool them for meta-analysis. Six out of the seven trials showed a beneficial effect of interventions of mobile phone text messaging for medication adherence (Dale 2015a; Fang 2016; Kamal 2015; Khonsari 2015; Pandey 2014; Quilici 2013). One trial (Park 2014a), using Morisky Medication Adherence Scale (MMAS-8) showed an improved adherence score for the control group compared to the intervention group. However, this was only one outcome measure in the smallest of the included trials with a short follow-up of 30 days. The other measures used to assess adherence in Park 2014a also showed a beneficial effect of text message reminders. Park 2014a also showed a beneficial effect of reminders compared with education. Only one study reported on fatal cardiovascular events (Khonsari 2015), and they reported two deaths due to acute coronary syndrome (ACS) complications, both of which were reported in the control group. No study reported on any of the other primary outcomes.

Only one study (Dale 2015a) reported on the secondary outcomes of low-density lipoprotein (LDL)-cholesterol, finding a small positive effect on lowering cholesterol. Two studies (Dale 2015a; Kamal 2015) reported no strong evidence of an effect on lowering blood pressure. Four authors replied to our questionnaire on SMS development. No study reported examining causes of non-adherence or provided SMS tailored to individual patient characteristics. No study reported adverse effects that related to the intervention.

Overall completeness and applicability of evidence

The evidence of this review is applicable to a predominantly male population aged between 50 to 65 years, with coronary heart (CHD) disease recruited soon after the index event and with a short follow-up, usually less than six months. The studies were mainly on CHD, with only one study examining stroke so the results are not applicable to other cardiovascular diseases.

Two trials for which information on the country is available took place in high-income countries (New Zealand and USA) and two took place in upper middle-income countries (China and Malaysia), and only one was conducted in a lower middle-income country (Pakistan) (Worldbank 2015). It is uncertain where the other two studies were conducted, but they were likely from high-income countries (France and USA). It is therefore unclear whether the results would apply to low- and middle-income countries. Access to mobile phone technology does not seem to be a problem in low- and middle-income countries (Worldbank 2012). We identified eight ongoing studies, that ranged from 75 individuals (NCT02336919) to 710 individuals (Chow 2015). Five of these studies are being conducted in high-income countries (ACTRN12616000422426; Chow 2015; NCT01642355; NCT02336919; NCT02783287).

Most of the studies examined medications and diseases singly, this has implications for the generalisability of results, given that most

people may have co-morbidities, or be on multiple medications.

Quality of the evidence

Overall the 'Summary of findings' table shows that the evidence is of very low quality. The studies were small, heterogenous and underpowered for the following reasons: Dale 2015a provided a sample size calculation in the trial protocol but the primary outcome was not medication adherence; Quilici 2013 was a 'pilot study'; Park 2014a was reported as 'a convenience sample'. The studies were generally of short duration, with two trials only lasting 30 days.

Each study has at least one risk of bias domain judged as high risk. All studies were either at high or unclear risk of bias for blinding; both performance and detection bias, and only three studies (Dale 2015a; Kamal 2015; Park 2014a) were at low risk for allocation concealment and random sequence generation. Although all studies used mobile phones as the way to deliver the intervention, we identified substantial differences in the actual content of the SMS. Only one study (Dale 2015a) used behaviour-change models to develop the content of the intervention, while two other studies used just "reminders", and for the other two there was lack of information for review authors to judge what type of content was used in the SMS. This heterogeneity not only has implications to the applicability of the evidence, but also raised the questions that quality of reporting for trials evaluating mobile phone interventions is very poor.

Potential biases in the review process

We acknowledge that, although systematic searches across a number of resources were conducted, any search has limitations for pragmatic reasons. Publication bias is a known problem for trials with negative results (Hopewell 2009). We tried to overcome this potential limitation by searching clinical trial registries for data on prospectively registered trials.

One of the studies was only reported in abstract form (Pandey 2014), and while we attempted to contact the authors on multiple occasions we were unable to obtain further information on this study.

Due to the heterogeneity of the identified trials we did not perform a meta-analysis and therefore this review cannot benefit from pooled estimates based on a larger sample size than the individual trials.

Agreements and disagreements with other studies or reviews

While there is not a great deal of evidence on mobile text messaging for adherence in secondary prevention, It can be useful to look into research into what has been successful in tackling

other chronic conditions (for example Viswanathan 2012). Our results are broadly in line with studies in other disciplines that have showed some promising results; particularly in the field of HIV research Anglada-Martinez 2015, a systematic review of 20 generally low-quality studies (7402 participants) of mhealth for adherence to HIV mediations found a great deal of heterogeneity, but reported 65% of studies reported a positive effect of mhealth on adherence. Another systematic review (Devi 2015) that included mHealth on adherence to medications found 70% (33 of 47) of studies reported positive effects. Al-Ganmi and colleagues conducted a systematic review looking at cardiovascular medication adherence in cardiac patients, and also found too much heterogeneity of results to conduct meta-analysis (Al-Ganmi 2016). In a large systematic review of mhealth for behaviour-change and disease management, Free 2013 found that text message-based interventions increased adherence to antiretroviral (ART) and smoking cessation. One study on mobile text messaging for adherence on all chronic diseases found that mobile text messaging nearly doubled the odds of medication adherence (Thakkar 2016). Our study is the first review to include an assessment of SMS development.

quality, and we were unable to conduct meta-analysis. As a result we have very little confidence in the findings, and cannot make recommendations for practice.

Implications for research

Mobile text messaging appears to have positive effects on adherence to medications for secondary prevention of cardiovascular disease (CVD), with very little evidence of adverse events. However, there is a lack of high quality evidence. Although we were able to identify eight ongoing studies, most of these are from high-income countries. As a result we call for more, adequately powered, good quality, randomised studies to be conducted, particularly in low-resource settings. Because in most cases there is a need for lifelong adherence to medications longer-term trials are also needed. Future studies should also examine the frequency and timings that the messages should be sent; message content; optimal development processes, and process evaluations to assess the mechanisms by which messages have effect. It is of particular importance that standardised approaches to measure adherence (development of free and validated scores) are used so that outcomes can be pooled across studies.

AUTHORS' CONCLUSIONS

Implications for practice

While the studies suggested positive effects of mobile text messaging for adherence to medications, the findings are of very low

ACKNOWLEDGEMENTS

We are grateful to Deirdre Beecher for her help with the assessment of one Italian paper (Capomolla 2005) and to Marina Karanikolos with the assessment of one Russian paper (Kiselev 2011).

REFERENCES

References to studies included in this review

Dale 2015a {published data only}

ACTRN12613000901707. Text4Heart: A text message and internet-based comprehensive cardiac rehabilitation intervention. http://www.anzctr.org.au/ACTRN12613000901707.aspx (accessed 20 January 2016).

Dale LP, Whittaker R, Jiang Y, Stewart R, Rolleston A, Maddison R. Improving coronary heart disease self-management using mobile technologies (Text4Heart): a randomised controlled trial protocol. *Trials [Electronic Resource]* 2014;**15**:71.

* Dale LP, Whittaker R, Jiang Y, Stewart R, Rolleston A, Maddison R. Text message and internet support for coronary heart disease self-management: results from the Text4Heart randomized controlled trial. *Journal of Medical Internet Research* 2015;17(10):e237.

Fang 2016 {published data only}

Fang R, Li X. Electronic messaging support service programs improve adherence to lipid-lowering therapy among

outpatients with coronary artery disease: an exploratory randomised control study. *Journal of Clinical Nursing* 2016; **25**(5-6):664–71.

Kamal 2015 {published data only}

Kamal AK, Shaik QN, Pasha O, Azam I, Islam M, Memon AA, et al. Improving medication adherence in stroke patients through Short Text Messages (SMS4Stroke)-study protocol for a randomized, controlled trial. *BMC Neurology* 2015:157.

* Kamal AK, Shaikh Q, Pasha O, Azam I, Islam M, Memon AA, et al. A randomized controlled behavioral intervention trial to improve medication adherence in adult stroke patients with prescription tailored short messaging service (SMS)-SMS4Stroke study. BMC Neurolology 2015;15:212.

Khonsari 2015 {published data only}

Khonsari S, Subramanian P, Chinna K, Latif LA, Ling L W, Gholami O. Effect of a reminder system using an automated short message service on medication adherence following acute coronary syndrome. *European Journal of Cardiovascular Nursing* 2015;**14**(2):170–9.

Pandey 2014 {published data only}

Pandey A, Choudhry N. An m-health application of daily text messages to address forgetfulness as contributor to non-adherence to medications post-myocardial infarction. *Circulation Conference: American Heart Association* 2015; **132**:A18641.

* Pandey AK, Choudhry N. Text message reminders to address medication non-adherence in post-MI patients: A one year intervention study. *Canadian Journal of Cardiology* 2014;**1**:S179.

Park 2014a {published data only}

Park LG, Howie-Esquivel J, Chung M, Dracup K. A text messaging intervention improves medication adherence for patients with coronary heart disease: A randomized controlled trial. *Circulation* 2013;**128**:A15249.

* Park LG, Howie-Esquivel J, Chung ML, Dracup K. A text messaging intervention to promote medication adherence for patients with coronary heart disease: a randomized controlled trial. *Patient Education & Counseling* 2014;**94**

Park LG, Howie-Esquivel J, Whooley MA, Dracup K. Psychosocial factors and medication adherence among patients with coronary heart disease: A text messaging intervention. *European Journal of Cardiovascular Nursing* 2015;**14**(3):264–73.

Quilici 2013 {published data only}

Quilici J, Fugon L, Beguin S, Morange PE, Bonnet JL, Alessi MC, et al. Effect of motivational mobile phone short message service on aspirin adherence after coronary stenting for acute coronary syndrome. *International Journal of Cardiology* 2013;**168**(1):568–9.

References to studies excluded from this review

ACTRN12611000388910 {published data only}

ACTRN12611000388910. The utility of mobile phone in the prevention of coronary heart disease, through lifestyle modification: a prospective, randomised, controlled clinical trial. http://www.anzctr.org.au/ACTRN12611000388910.aspx (20 January 2016).

ACTRN12611001196932 {published data only}

ACTRN12611001196932. Using telephone and text-messaging to improve an integrated cardiac and diabetes self-management program: A cross cultural international collaborative project. http://www.anzctr.org.au/ACTRN12611001196932.aspx (accessed 20 January 2016).

Anonymous 1998 {published data only}

Anonymous. Telemedicine device encourages patients to take medications. *Telemedicine & Virtual Reality* 1998;**3**(9): 103.

Anonymous 2008 {published data only}

Anonymous. Program brings hypertensive patients within BP ranges. *Disease Management Advisor* 2008;**14**(1):11-2, 1.

Antypas 2014 {published data only}

Antypas K, Wangberg SC. An Internet- and mobile-based tailored intervention to enhance maintenance of physical

activity after cardiac rehabilitation: short-term results of a randomized controlled trial. *Journal of Medical Internet Research* 2016;**16**:e77.

Bekelman 2013 {published data only}

Bekelman DB, Plomondon ME, Sullivan MD, Nelson K, Hattler B, McBryde C, et al. Patient-centered disease management (PCDM) for heart failure: Study protocol for a randomised controlled trial. *BMC Cardiovascular Disorders* 2013;**13**:49.

Bendelac 2014 {published data only}

Bendelac H, Pathak A, Molinier L, Ruidavets JB, Mayere A, Berry M, et al. Optimization of ambulatory monitoring of patients with heart failure using telecardiology (OSICAT). European Research in Telemedicine 2014; Vol. 3, issue 4: 161–7.

Blasco 2012 {published data only}

Blasco A, Carmona M, Fernández-Lozano I, Salvador CH, Pascual M, Sagredo PG, et al. Evaluation of a telemedicine service for the secondary prevention of coronary artery disease. *Journal of Cardiopulmonary Rehabilitation and Prevention* 2012;**32**(1):25–31.

Bobrow 2016 {published data only}

Bobrow K, Farmer AJ, Springer D, Shanyinde M, Yu LM, Brannan T, et al. Mobile phone text messages to support treatment adherence in adults with high blood pressure (SMS-Text Adherence Support [StAR]): a single-blind, randomized trial. *Circulation* 2016;**133**(3):592–600.

Boroumand 2016 {published data only}

Boroumand S, Moeini M. The effect of a text message and telephone follow-up program on cardiac self-efficacy of patients with coronary artery disease: A randomized controlled trial. *Iranian Journal of Nursing and Midwifery Research* 2016;**21**(2):171–6.

Bove 2010 {published data only}

Bove AA. Using modern communications to manage chronic heart disease. *American Heart Hospital Journal* 2010;**8**(1):25–8.

Brath 2013 {published data only}

Brath H, Morak J, Kastenbauer T, Modre-Osprian R, Strohner-Kastenbauer H, Schwarz M, et al. Mobile health (mHealth) based medication adherence measurement - a pilot trial using electronic blisters in diabetes patients. *British Journal of Clinical Pharmacology* 2013;**76 Suppl 1**: 47–55.

Buis 2015 {published data only}

* Buis LR, Artinian NT, Schwiebert L, Yarandi H, Levy PD. Text messaging to improve hypertension medication adherence in African Americans: BPMED intervention development and study protocol. *JMIR Research Protocols* 2015;4(1):e1.

NCT01465217. Text messaging to improve hypertension medication adherence in African Americans. https://ClinicalTrials.gov/show/NCT01465217 (accessed 20 January 2016).

Capomolla 2005 {published data only}

Capomolla S, Pinna G, Maestri R, Ferrari M, Ceresa M. The telemonitoring service [Italian] [Il servizio di telemonitoraggoio]. *Monaldi Archives for Chest Disease* [Archivio Monaldi per le Malattie del Torace] 2005;**64**:135–6.

Dale 2015c {published data only}

Dale L, Whittaker R, Dixon R, Stewart R, Jiang Y, Carter K, et al. Acceptability of a mobile health exercise-based cardiac rehabilitation intervention: a randomized trial. *Journal of Cardiopulmonary Rehabilitation and Prevention* 2015;**35**(5): 312–9.

de Jongh 2012 {published data only}

de Jongh T, Gurol-Urganci I, Vodopivec-Jamsek V, Car J, Atun R. Mobile phone messaging for facilitating self-management of long-term illnesses. *Cochrane Database of Systematic Reviews* 2012, Issue 12. [DOI: 10.1002/14651858.CD007459.pub2

Ferrante 2010 {published data only}

Ferrante D, Varini S, Macchia A, Soifer S, Badra R, Nul D, et al. Long-term results after a telephone intervention in chronic heart failure: DIAL (Randomized Trial of Phone Intervention in Chronic Heart Failure) follow-up. *Journal of the American College of Cardiology* 2010;**56**(5):372–8.

Frederix 2015 {published data only}

Frederix I, Hansen D, Coninx K, Vandervoort P, Vandijck D, Hens N, et al. Medium-term effectiveness of a comprehensive internet-based and patient-specific telerehabilitation program with text messaging support for cardiac patients: randomized control trial. *Journal of Medical Internet Research* 2015;17(7):e85.

Fruhwald 2009 {published data only}

Fruhwald FM, Scherr D, Kastner P, Kollmann A, Schreier G. Telemonitoring using mobile phones reduces the event rate after recent acute heart failure. Results of the MOBIle TELemonitoring in heart failure patients study (MOBITEL). *European Heart Journal* 2009;**30**:911–2.

Gill 2013 {published data only}

Gill DP, Stuckey MI, Shapiro S, Sabourin KJ, Hubbard RA, Petrella RJ. A randomized clinical trial of mhealth supported exercise intervention in patients with metabolic syndrome. *Journal of Diabetes* 2013;**5**:80.

Goldstein 2014 {published data only}

Goldstein CM, Gathright EC, Dolansky MA, Gunstad J, Sterns A, Redle JD, et al. Randomized controlled feasibility trial of two telemedicine medication reminder systems for older adults with heart failure. *Journal of Telemedicine & Telecare* 2014;**20**(6):293–9.

Golshahi 2015 {published data only}

Golshahi J, Ahmadzadeh H, Sadeghi M, Mohammadifard N, Pourmoghaddas A. Effect of self-care education on lifestyle modification, medication adherence and blood pressure in hypertensive adults: randomized controlled clinical trial. *Advanced Biomedical Research* 2015;4:204.

Hickey 2016 {published data only}

Hickey KT, Hauser NR, Valente LE, Riga TC, Frulla AP, Masterson Creber R, et al. A single-center randomized,

controlled trial investigating the efficacy of a mHealth ECG technology intervention to improve the detection of atrial fibrillation: the iHEART study protocol. *BMC Cardiovascular Disorders* 2016;**16**:152.

Karanam 2012 {published data only}

Karanam C, Dayanand S, Dang S, Cobian S, Gomez-Marin O, Mallon S, et al. Outcomes from a mobile-phone study for heart failure in an ethnically diverse County Hospital. *Journal of the American Geriatrics Society* 2012;**60**:S221.

Karhula 2015 {published data only}

Karhula T, Vuorinen AL, Raapysjarvi K, Pakanen M, Itkonen P, Tepponen M, et al. Telemonitoring and mobile phone-based health coaching among Finnish diabetic and heart disease patients: randomized controlled trial. *Journal of Medical Internet Research* 2015;17(6):e153.

Kashem 2006 {published data only}

Kashem A, Droogan MT, Santamore WP, Wald JW, Marble JF, Cross RC, et al. Web-based internet telemedicine management of patients with heart failure. *Telemedicine Journal & E-Health* 2006;**12**(4):439–47.

Kashem 2008 {published data only}

Kashem A, Droogan MT, Santamore WP, Wald JW, Bove AA. Managing heart failure care using an internet-based telemedicine system. *Journal of Cardiac Failure* 2008;**14**(2): 121–6.

Kiselev 2011 {published data only}

Kiselev AR, Shvarts VA, Posnenkova OM, Gridnev VI, Dovgalevskii PIa, Oshchepkova EV, et al. [Outpatient prophylaxis and treatment of arterial hypertension with application of mobile telephone systems and Internet techniques] [Article in Russian]. *Terapevticheskii Arkhiv* 2011;83(4):46–52.

Kulshreshtha 2010 {published data only}

Kulshreshtha A, Kvedar JC, Goyal A, Halpern EF, Watson AJ. Use of remote monitoring to improve outcomes in patients with heart failure: A pilot trial. *International Journal of Telemedicine and Applications* 2010;**2010**:870959.

Lambert-Kerzner 2012 {published data only}

Lambert-Kerzner A, Del Giacco EJ, Fahdi IE, Bryson CL, Melnyk SD, Bosworth HB, et al. Patient-centered adherence intervention after acute coronary syndrome hospitalization. *Circulation. Cardiovascular Quality & Outcomes* 2012;**5**(4):571–6.

Lauffenburger 2016 {published data only}

Lauffenburger JC, Choudhry NK. Text messaging and patient engagement in an increasingly mobile world. *Circulation* 2016;**133**(6):555–6.

Liew 2009 {published data only}

Liew SM, Tong SF, Lee VKM, Ng CJ, Leong KC, Teng CL. Text messaging reminders to reduce non-attendance in chronic disease follow-up: A clinical trial. *British Journal of General Practice* 2009;**59**(569):916–20.

Lounsbury 2015 {published data only}

Lounsbury P, Elokda AS, Gylten D, Arena R, Clarke W, Gordon EEI. Text-messaging program improves outcomes in outpatient cardiovascular rehabilitation. *IJC Heart and Vasculature* 2015;7:170–5.

Maddison 2015 {published data only}

Maddison R, Pfaeffli L, Whittaker R, Stewart R, Kerr A, Jiang Y, et al. A mobile phone intervention increases physical activity in people with cardiovascular disease: Results from the HEART randomized controlled trial. *European Journal of Preventive Cardiology* 2015;**22**(6): 701–9.

Mortara 2006 {published data only}

Mortara A, Pinna GD, Capomolla S, Johnson P, La Rovere MT, Ponikowski P, et al. A new telemonitoring system in heart failure. Preliminary data from the multi-country randomized study HHH (Home or Hospital in Heart failure). *European Heart Journal* 2006;27:345.

NCT01752192 {published data only}

NCT01752192. Teledi@Log - Tele-rehabilitation of heart patients. https://ClinicalTrials.gov/show/NCT01752192 (accessed 20 January 2016).

NCT02377960 {published data only}

NCT02377960. Check and support - enhancing the treatment of hypertension in outpatient care, a multicenter study. https://ClinicalTrials.gov/show/NCT02377960 (accessed 20 January 2016).

Owolabi 2014 {published data only}

Owolabi MO, Akinyemi RO, Gebregziabher M, Olaniyan O, Salako BL, Arulogun O, et al. Randomized controlled trial of a multipronged intervention to improve blood pressure control among stroke survivors in Nigeria. *International Journal of Stroke* 2014;**9**(8):1109–16.

Patel 2013 {published data only}

Patel S, Jacobus-Kantor L, Marshall L, Ritchie C, Kaplinski M, Khurana PS, et al. Mobilizing your medications: an automated medication reminder application for mobile phones and hypertension medication adherence in a highrisk urban population. *Journal of Diabetes Science & Technology* 2013;7(3):630–9.

Patnaik 2014 {published data only}

Patnaik L, Joshi A, Sahu T. Mobile based intervention for reduction of coronary heart disease risk factors among patients with diabetes mellitus attending a tertiary care hospital of India. *Journal of Cardiovascular Disease Research* 2014;5(4):28–36.

Petrella 2014 {published data only}

Petrella RJ, Stuckey MI, Shapiro S, Gill DP. Mobile health, exercise and metabolic risk: a randomized controlled trial. *BMC Public Health* 2014;**14**:1082.

Piette 2015 {published data only}

Piette JD, Striplin D, Marinec N, Chen J, Trivedi RB, Aron DC, et al. A mobile health intervention supporting heart failure patients and their informal caregivers: a randomized comparative effectiveness trial. *Journal of Medical Internet Research* 2015;17(6):e142.

Raiman 2013 {published data only}

* Raiman L, Wald D, Bestwick J. Interact investigation of text message reminders on adherence to cardiac treatment-pilot study. *Circulation* 2013;**127**(12):Meeting Abstracts. Wald DS, Bestwick JP, Raiman L, Brendell R, Wald NJ. Randomised trial of text messaging on adherence to cardiovascular preventive treatment (INTERACT trial). *PLoS ONE* 2014;**9**:e114268.

Sahu 2014a {published data only}

Sahu M, Grover A, Joshi A. Role of mobile phone technology in health education in Asian and African countries: a systematic review. *International Journal of Electronic Healthcare* 2014;7(4):269–86.

Saywell 2012 {published data only}

Saywell N, Vandal AC, Brown P, Hanger HC, Hale L, Mudge S, et al. Telerehabilitation to improve outcomes for people with stroke: study protocol for a randomised controlled trial. *Trials [Electronic Resource]* 2012;**13**:233.

Scalvini 2004 {published data only}

Scalvini S, Zanelli E, Volterrani M, Martinelli G, Baratti D, Buscaya O. A pilot study of nurse-led home-based telecardiology for patients with chronic heart failure. Journal of Telemedicine and Telecare 2004; Vol. 10, issue 2:113–7.

Schiff 2010 {published data only}

Schiff A. Telemonitoring--or better follow-up?. *Lancet* 2010;**376**(9754):1737; author reply 1737-8.

Seto 2011 {published data only}

Seto E, Leonard KJ, Cafazzo JA, Masino C, Barnsley J, Ross HJ. Mobile phone-based remote patient monitoring improves heart failure management and outcomes: A randomized controlled trial. *Journal of the American College of Cardiology* 2011;**1**:E1260.

Seto 2012 {published data only}

Seto E, Leonard KJ, Cafazzo JA, Barnsley J, Masino C, Ross HJ. Mobile phone-based telemonitoring for heart failure management: a randomized controlled trial. *Journal of Medical Internet Research* 2012;**14**(1):e31.

Snoek 2016 {published data only}

Snoek JA, Meindersma EP, Prins LF, Van't Hof AW, Hopman MT, de Boer MJ, et al. Rationale and design of a randomised clinical trial for an extended cardiac rehabilitation programme using telemonitoring: the TeleCaRe study. *BMC Cardiovascular Disorders* 2016;**16**(1): 175.

Tulder 2014 {published data only}

Tulder R, Roth D, Havel C, Eisenburger P, Heidinger B, Chwojka CC, et al. "push as hard as you Can" instruction for telephone cardiopulmonary resuscitation: A randomized simulation study. Journal of Emergency Medicine 2014; Vol. 46, issue 3:363–70.

Varleta 2014 {published data only}

Varleta P, Akel C, Acevedo M, Salinas C, Pino J, Garcia A, et al. Mobile phone text messaging improves antihypertensive drug adherence in the community. *Circulation* 2014;**130**: A18144.

Varnfield 2012 {published data only}

Varnfield M, Karunanithi M, Ding H, Honeyman E, Arnold D, Keightley A, et al. Technology based home-care model improves outcomes of uptake, adherence and health in cardiac rehabilitation. *European Heart Journal* 2012;**33**: 445.

Varnfield 2014 {published data only}

Varnfield M, Karunanithi M, Lee CK, Honeyman E, Arnold D, Ding H. Smartphone-based home care model improved use of cardiac rehabilitation in postmyocardial infarction patients: results from a randomised controlled trial. *Heart* 2014;**100**:1770–9.

Vodopivec-Jamsek 2012 {published data only}

Vodopivec-Jamsek V, de Jongh T, Gurol-Urganci I, Atun R, Car J. Mobile phone messaging for preventive health care. Cochrane Database of Systematic Reviews 2012, Issue 12. [DOI: 10.1002/14651858.CD007457.pub2

Walters 2012 {published data only}

Walters D, Varnfield M, Karunanithi M, Ding H, Honeyman E, Arnold D, et al. Technology based homecare model improves outcomes of uptake, adherence and health in cardiac rehabilitation. *Heart Lung and Circulation* 2012;21:S315.

Wolf 2016 {published data only}

Wolf A, Fors A, Ulin K, Thorn J, Swedberg K, Ekman I. An ehealth diary and symptom-tracking tool combined with person-centered care for improving self-efficacy after a diagnosis of acute coronary syndrome: a substudy of a randomized controlled trial. *Journal of Medical Internet Research* 2016;**18**(2):e40.

Yoo 2009 {published data only}

Yoo HJ, Kim SM, Baik SH, Choi DS, Choi KM. A ubiquitous chronic disease care system using cellular phones and the internet. *Journal of Diabetes* 2009;1:A198.

Yu 2015 {published data only}

Yu M, Chair SY, Chan CW, Choi KC. A health education booklet and telephone follow-ups can improve medication adherence, health-related quality of life, and psychological status of patients with heart failure. *Heart & Lung* 2015;44 (5):400–7.

Yudi 2016 {published data only}

Yudi MB, Clark DJ, Tsang D, Jelinek M, Kalten K, Joshi S, et al. SMARTphone-based, early cardiac REHABilitation in patients with acute coronary syndromes [SMART-REHAB Trial]: a randomized controlled trial protocol. BMC Cardiovascular Disorders 2016;60(1):170.

References to ongoing studies

ACTRN12616000422426 {published data only}

ACTRN12616000422426. Text4Heart Partnership: a text messaging program to enhance self-management of cardiovascular disease [Text messaging to enhance self-management of cardiovascular disease]. https://www.anzctr.org.au/Trial/Registration/TrialReview.aspx?id=370398 (first received 23 March 2016).

Chow 2015 {published data only}

ACTRN12611000161921. Tobacco, EXercise and dieT MEssages (TEXT ME): The effect of semi-personalised lifestyle reminder text message intervention on cardiovascular disease risk. http://www.anzctr.org.au/ACTRN12611000161921.aspx (accessed 20 January 2016)

Anonymous. Erratum: Effect of lifestyle-focused text messaging on risk factor modification in patients with coronary heart disease: a randomized clinical trial (JAMA (2015) 314:12 (1255-63)). *JAMA* 2016;**315**(10):1057.

* Chow CK, Redfern J, Hillis GS, Thakkar J, Santo K, Hackett ML, et al. Effect of lifestyle-focused text messaging on risk factor modification in patients with coronary heart disease: a randomized clinical trial. *JAMA* 2015;**314**(12): 1255–63.

Chow CK, Redfern J, Thiagalingam A, Jan S, Whittaker R, Hackett M, et al. Design and rationale of the tobacco, exercise and diet messages (TEXT ME) trial of a text message-based intervention for ongoing prevention of cardiovascular disease in people with coronary disease: a randomised controlled trial protocol. *BMJ Open* 2012;2: e000606.

Redfern J, Santo K, Coorey G, Thakkar J, Hackett M, Thiagalingam A, et al. Factors influencing engagement, perceived usefulness and behavioral mechanisms associated with a text message support program. *PLOS One* 2016;**11** (10):e0163929.

Thakkar J, Redfern J, De Keizer L, Thiagalingam A, Chow C. Patient perception of text message-based intervention for secondary prevention of cardiovascular events. *Heart Lung and Circulation* 2013;**22**:S264.

Thakkar J, Redfern J, Thiagalingam A, Chow CK. Patterns, predictors and effects of texting intervention on physical activity in CHD - insights from the TEXT ME randomized clinical trial. *European Journal of Preventive Cardiology* 2016;**23**(17):1894–902.

NCT01642355 {published data only}

* Gianos E, Schoenthaler A, Mushailov M, Fisher EA, Berger JS. Rationale and design of the Investigation of Motivational interviewing and Prevention consults to Achieve Cardiovascular Targets (IMPACT) trial. *American Heart Journal* 2015;**170**(3):430–7.

NCT01642355. Prevention trial to achieve cardiovascular targets. https://ClinicalTrials.gov/show/NCT01642355.

NCT02336919 {published data only}

NCT02336919. The use of texting messaging to improve the hospital-to-community transition period in cardiovascular disease patients. http://clinicaltrials.gov/show/NCT02336919 (accessed 20 January 2016).

NCT02354040 {published data only}

* Kamal AK, Muqeet A, Farhat K, Khalid W, Jamil A, Gowani A, et al. Using a tailored health information technology- driven intervention to improve health literacy and medication adherence in a Pakistani population with vascular disease (Talking Rx): study protocol for a randomized controlled trial. *Trials* 2016;**17**(1):121. NCT02354040. Using a tailored health information technology driven intervention to improve health literacy and medication adherence. https://ClinicalTrials.gov/show/NCT02354040 (first received 29 January 2015).

NCT02783287 {published data only}

NCT02783287. The impact of text messaging on medication adherence and exercise regimen among post-myocardial infarction patients. https://clinicaltrials.gov/show/NCT02783287 (first received 7 January 2016).

NCT02883842 {published data only}

NCT02883842. China PEACE 3: Cardiovascular Health And Texting-Diabetes Mellitus (CHAT-DM) Study [Effect of text messaging on risk factors control and medication adherence among patients with coronary heart disease and diabetes in China: Cardiovascular Health And Texting—Diabetes Mellitus (CHAT-DM) Trial]. https://clinicaltrials.gov/show/NCT02883842 (first received 24 August 2016).

NCT02888769 {published data only}

NCT02888769. China PEACE 3: Cardiovascular Health And Texting (CHAT) Study [Effect of text messaging on risk factors control and medication adherence among coronary heart disease patients without diabetes in China: Cardiovascular Health And Texting (CHAT) Trial]. https://clinicaltrials.gov/show/NCT02888769 (first received 23 August 2016).

Additional references

Abroms 2015

Abroms LC, Whittaker R, Free C, Mendel Van Alstyne J, Schindler-Ruwisch JM. Developing and pretesting a text messaging program for health behavior change: recommended steps. *JMIR mHealth uHealth* 2015;**3**(4): e107.

Al-Ganmi 2016

Al-Ganmi AH, Perry L, Gholizadeh L, Alotaibi AM. Cardiovascular medication adherence among patients with cardiac disease: a systematic review. *Journal of Advanced Nursing* 2016;**5**:5.

Anglada-Martinez 2015

Anglada-Martinez H, Riu-Viladoms G, Martin-Conde M, Rovira-Illamola M, Sotoca-Momblona JM, Codina-Jane C. Does mHealth increase adherence to medication? Results of a systematic review. *International Journal of Clinical Practice* 2015;**69**(1):9–32.

Bandura 1997

Bandura A. Self-efficacy: The Exercise of Control. New York: W.H. Freeman and Company, 1997.

Chambless 1997

Chambless L, Keil U, Dobson A, Mähönen M, Kuulasmaa K, Rajakangas AM, et al. Population versus clinical view of case fatality from acute coronary heart disease: results from the WHO MONICA Project 1985-1990. Multinational

MONitoring of Trends and Determinants in Cardiovascular Disease. *Circulation* 1997;**96**(11):3849–59.

Chow 2016

Chow CK, Islam SM, Farmer A, Bobrow K, Maddision R, Whittaker R, et al. Text2PreventCVD: protocol for a systematic review and individual participant data meta-analysis of text message-based interventions for the prevention of cardiovascular diseases. *BMJ Open* 2016;6 (10):e012723.

Chowdhury 2013

Chowdhury R, Khan H, Heydon E, Shroufi A, Fahimi S, Moore C, et al. Adherence to cardiovascular therapy: a meta-analysis of prevalence and clinical consequences. *European Heart Journal* 2013;**34**(38):2940–8.

Dale 2014a

Dale LP, Whittaker R, Eyles H, Ni Mhurchu C, Ball K, Smith N, et al. Cardiovascular disease self-management: pilot testing of an mHealth healthy eating program. *Journal of Personalized Medicine* 2014;4(1):88–101.

Dale 2014b

Dale LP, Whittaker R, Jiang Y, Stewart R, Rolleston A, Maddison R. Improving coronary heart disease self-management using mobile technologies (Text4Heart): a randomised controlled trial protocol. *Trials [Electronic Resource]* 2014;**15**:71.

Devi 2015

Devi BR, Syed-Abdul S, Kumar A, Iqbal U, Nguyen PA, Li YC, et al. mHealth: An updated systematic review with a focus on HIV/AIDS and tuberculosis long term management using mobile phones. *Comput Methods Programs Biomed* 2015;**122**:257–65.

Douglas 2013

Douglas N, Free C. 'Someone batting in my corner': Experiences of smoking-cessation support via text message. *British Journal of General Practice* 2013;**63**(616):e768–e776.

Ebbinghaus 1885

Ebbinghaus H. Über das Gedächtnis. Leipzig: Dunker, 1885.

Ershad Sarabi 2016

Ershad Sarabi R, Sadoughi F, Jamshidi Orak R, Bahaadinbeigy K. The effectiveness of mobile phone text messaging in improving medication adherence for patients with chronic diseases: a systematic review. *Iranian Red Crescent Medical Journal* 2016;**18**(5):e25183.

ESC 2012

European Society of Cardiology. European Guidelines on cardiovascular disease prevention in clinical practice (version 2012). *European Heart Journal* 2012;**33**:1635–701.

Free 2013

Free C, Phillips G, Galli L, Watson L, Felix L, Edwards P, et al. The effectiveness of mobile-health technology-based health behaviour change or disease management interventions for health care consumers: a systematic review. *PLoS Medicine* 2013;**10**(1):e1001362.

Gadkari 2012

Gadkari AS, McHorney CA. Unintentional non-adherence to chronic prescription medications: how unintentional is it really?. *BMC Health Services Research* 2012;**12**:98.

Hamine 2015

Hamine S, Gerth-Guyette E, Faulx D, Green BB, Ginsburg AS. Impact of mHealth chronic disease management on treatment adherence and patient outcomes: a systematic review. *Journal of Medical Internet Research* 2015;17(2):e52.

Higgins 2011

Higgins JPT, Green S (editors). Cochrane Handbook for Systematic Reviews of Interventions Version 5.1.0 [updated March 2011]. The Cochrane Collaboration, 2011. Available from www.cochrane-handbook.org.

Hopewell 2009

Hopewell S, Loudon K, Clarke MJ, Oxman AD, Dickersin K. Publication bias in clinical trials due to statistical significance or direction of trial results. *Cochrane Database of Systematic Reviews* 2009, Issue 1. [DOI: 10.1002/14651858.MR000006.pub3

ICT 2014

ICT. Key ICT indicators for developed and developing countries and the world. http://www.itu.int/en/ITU-D/Statistics/Pages/stat/default.aspx (accessed 4 February 2015).

Kerr 2009

Kerr AJ, Broad J, Wells S, Riddell T, Jackson R. Should the first priority in cardiovascular risk management be those with prior cardiovascular disease?. *Heart* 2009;**95**(2):125–9.

Kotseva 2010

Kotseva K, Wood D, De Backer G, De Bacquer D, Pyörälä K, EUROASPIRE Study Group. EUROASPIRE III. Management of cardiovascular risk factors in asymptomatic high-risk patients in general practice: cross-sectional survey in 12 European countries. *European Journal of Cardiovascular Prevention and Rehabilitation* 2010;17(5): 530–40.

Lefebvre 2011

Lefebvre C, Manheimer E, Glanville J. Chapter 6: Searching for studies. In: Higgins JPT, Green S (editors). Cochrane Handbook for Systematic Reviews of Interventions Version 5.1.0 [updated March 2011]. The Cochrane Collaboration, 2011. Available from www.cochrane-handbook.org.

Lozano 2012

Lozano R, Naghavi M, Foreman KT, Lim S, Shibuya K, Aboyans V, et al. Global and regional mortality from 235 causes of death for 20 age groups in 1990 and 2010: a systematic analysis for the Global Burden of Disease Study 2010. *Lancet* 2012;**380**:2095–128.

Misono 2010

Misono AS, Cutrona SL, Choudhry NK, Fischer MA, Stedman MR, Liberman JN, et al. Healthcare information technology interventions to improve cardiovascular and diabetes medication adherence. *American Journal of Managed Care* 2010;**16**:SP82–92.

Morisky 1986

Morisky DE, Green LW, Levine DM. Concurrent and predictive validity of a self-reported measure of medication adherence. *Medical Care* 1986;**24**:67–74.

Nieuwlaat 2013

Nieuwlaat R, Schwalm JD, Khatib R, Yusuf S. Why are we failing to implement effective therapies in cardiovascular disease?. *European Heart Journal* 2013;34(17):1262–9.

Pandey 2015

Pandey A, Choudhry N. Arest MI: Adherence effects of a comprehensive reminder system for post-myocardial infarction secondary prevention. *Journal of the American College of Cardiology* 2015;1:A1384.

Park 2014b

Park LG, Howie-Esquivel J, Dracup K. A quantitative systematic review of the efficacy of mobile phone interventions to improve medication adherence. *Journal of Advanced Nursing* 2014;**70**(9):1932–53.

RevMan 2014 [Computer program]

The Nordic Cochrane Centre, The Cochrane Collaboration. Review Manager (RevMan). Version 5.3. Copenhagen: The Nordic Cochrane Centre, The Cochrane Collaboration, 2014

Sahu 2014b

Sahu M, Grover A, Joshi A. Role of mobile phone technology in health education in Asian and African countries: a systematic review. *International Journal of Electronic Healthcare* 2014;7(4):269–86.

Sharma 2012

Sharma P, Agarwal P. Mobile phone text messaging for promoting adherence to antiretroviral therapy in patients with HIV infection. RHL commentary http://apps.who.int/rhl/hiv`aids/cd009756`sharmap`com/en/(accessed 4 February 2015).

Smith 2011

Smith SC Jr, Benjamin EJ, Bonow RO, Braun LT, Creager MA, Franklin BA, et al. AHA/ACCF secondary prevention and risk reduction therapy for patients with coronary and other atherosclerotic vascular disease: 2011 update: a guideline from the American Heart Association and American College of Cardiology Foundation. *Circulation* 2011;**124**(22):2458–73.

Thakkar 2016

Thakkar J, Kurup R, Laba TL, Santo K, Thiagalingam A, Rodgers A, et al. Mobile phone text messaging for medication adherence in chronic disease: a meta-analysis. *JAMA International Medicine* 2016;**Published online**:1 February 2016.

Viswanathan 2012

Viswanathan M, Golin CE, Jones CD, Ashok M, Blalock SJ, Wines RC, et al. Interventions to improve adherence to selfadministered medications for chronic diseases in the United States: a systematic review. *Annals of Internal Medicine* 2012;**157**(11):785–95.

WHO 2002

World Health Organization. World Health Report 2002. Reducing Risks, Promoting Healthy Life. Geneva: World Health Organization, 2002.

WHO 2003a

World Health Organization. Prevention of recurrent heart attacks and strokes in low and middle income populations. Evidence-based recommendations for policymakers and health professionals. Prevention of Recurrent Heart Attacks and Strokes in Low and Middle Income Populations: Evidence-based Recommendations for Policy Makers and Health Professionals. Geneva: WHO, 2003.

WHO 2003b

World Health Organization. Adherence to long-term therapies: evidence for action. *Chapter V - Towards the Solution*. World Health Organization, 2003:27–38.

Worldbank 2012

Mobile Phone Access Reaches Three Quarters of Planet's Population. http://www.worldbank.org/en/news/press-release/2012/07/17/mobile-phone-access-reaches-three-quarters-planets-population (accessed 12 February 2016).

Worldbank 2015

Worldbank - Data by country. http://data.worldbank.org/country (accessed 12 February 2016).

Yusuf 2011

Yusuf S, Islam S, Chow CK, Rangarajan S, Daenais G, Diaz R, et al. Use of secondary prevention drugs for cardiovascular disease in the community in high income, middle-income and low income countries (the PURE study): a prospective epidemiological survey. *Lancet* 2011; 378:1231–43.

References to other published versions of this review

Adler 2015

Adler AJ, Martin N, Mariani J, Tajer CD, Serrano NC, Casas JP, et al. Mobile phone text messaging to improve adherence to cardiovascular disease secondary prevention interventions. *Cochrane Database of Systematic Reviews* 2015, Issue 8. [DOI: 10.1002/14651858.CD011851

^{*} Indicates the major publication for the study

CHARACTERISTICS OF STUDIES

Characteristics of included studies [ordered by study ID]

Dale 2015a

Methods	Design: two-arm, parallel RCT Setting: two large metropolitan hospitals, Auckland, New Zealand Recruitment period: over 10 months between 2013 and 2014 Length of intervention: 6 months Two-arm, parallel, RCT
Participants	Inclusion criteria: "Included participants were English-speaking adults with a documented diagnosis of CHD (myocardial infarction, angina, or revascularization). [] access to the Internet was a requirement. [] phones were supplied for the duration of the study if necessary." Exclusion criteria: "Those with untreated ventricular tachycardia, severe heart failure, life-threatening coexisting disease with life expectancy less than 1 year, and/or significant exercise limitations for reasons other than CHD were excluded." Randomised: n = 123, n = 61 intervention, n = 62 control group Number available for follow-up: n = 57 intervention (n = 2 withdrew due to medical reasons, n = 2 withdrew due to being too busy), n = 59 control (n = 3 could not be contacted) Mean age in years (SD): 59.9 (11.1), intervention group: 59.0 (10.5), control group: 59.9 (11.8) Sex (% male): 81.3, intervention group: 79, control group: 84
Interventions	"All participants received usual care, which included inpatient rehabilitation and encouragement to attend center-based CR. Traditional CR offered at the hospital recruiting sites in this study consisted of one 1-hour outpatient education program per week for 6 weeks at a hospital or community center covering a range of topics, including cardiovascular risk factors, lifestyle change, and psychosocial support. Patients also were encouraged to attend a 16-session supervised exercise program at the participating hospital or outpatient center. Participants could take part in usual care CR from point of discharge to 6 months after their heart event." "All participants were telephoned at 3-months postrandomization to collect primary outcome data. [] At 6-months postrandomization, participants were seen at a clinic or in a home setting for final follow-up assessment." Intervention group: "In addition to usual care, the intervention group received a 24-week mHealth program sent by automated daily text messages and access to a supporting website commencing within a week of the baseline assessment. [] Messages were tailored to participants' name and preferred time of day to receive messages. From weeks 13 to 24, the frequency of messages decreased to 5 per week. Bidirectional messaging was used because participants were prompted to text in their weekly pedometer step counts and to ask questions or for feedback on other behaviors." Text type: automated, bidirectional Control group: usual care as describe above

Outcomes

Primary outcome: adherence to recommended health guidelines measured as a binary variable using a self-reported composite health behavior score based on the European Prospective Investigation into Cancer (EPIC)-Norfolk Prospective Population Study at 6 months (smoking status, physical activity, alcohol consumption, fruit and vegetable intake)

Secondary outcomes: biomedical risk factors (systolic and diastolic blood pressure, lipid profile, weight, BMI, waist-hip-ratio) and subsequent CHD risk probability, medication adherence was measured using the Morisky 8-item Medication Adherence Questionnaire, serious adverse events, hospital anxiety, hospital depression, overall self-efficacy, overall illness threat, engagement in the intervention

Medication adherence: at 6 months: intervention group 7.3 (0.9), control group 6.8 (1.2), adjusted mean difference 0.58, 95% CI 0.19 to 0.97

Blood pressure (mmHg) mean (SD): systolic: intervention group: 131 (17) at baseline, 136 (20) at 6 months, control group: 129 (26) at baseline, 135 (16) at 6 months, adjusted mean difference at 6 months 0.09 (-6.43 to 6.61); diastolic: intervention group: 78 (11) at baseline, 79 (11) at 6 months, control group: 75 (11) at baseline, 79 (10) at 6 months, adjusted mean difference at 6 months -0.24 (-3.86 to 3.38)

LDL cholesterol (mmol/L) mean (SD): intervention group: 2.7 (1.3) at baseline, 1.7 (0.6) at 6 months, control group: 2.4 (1.0) at baseline, 1.9 (0.8) at 6 months, adjusted mean difference at 6 months: -0.25 (-0.49 to 0.01)

Serious adverse events: n = 8 intervention group, n = 5 control group ("although none were study related")

Notes

Funding: Government body (National Institute for Health Innovation, the University of Auckland)

Risk of bias

Bias	Authors' judgement	Support for judgement
Random sequence generation (selection bias)	Low risk	"randomization sequence was computer generated by a statistician independent to the project using a block size of 6"
Allocation concealment (selection bias)	Low risk	"allocation was concealed in sequentially numbered, opaque, sealed envelopes. Par- ticipant enrolment and assignment to the intervention were completed by a trained research assistant"
Blinding of participants and personnel (performance bias) All outcomes	High risk	"Because of the nature of the intervention, participants and outcome assessors were not blinded to their treatment allocation."
Blinding of outcome assessment (detection bias) All outcomes	High risk	"Because of the nature of the intervention, participants and outcome assessors were not blinded to their treatment allocation."

Dale 2015a (Continued)

Incomplete outcome data (attrition bias) All outcomes	Low risk	Similar loss to follow-up in both groups
Selective reporting (reporting bias)	Low risk	Outcomes reported as planned in protocol
Other bias	Low risk	Funding from government body

Fang 2016

rang 2016	
Methods	Design: three-arm, parallel RCT (arm 1: SMS, arm 2: SMS + Micro letter, arm 3: phone) Setting: Chengdu City, China Recruitment period: over 10 months in 2013 Length of intervention: 6 months
Participants	Inclusion criteria: adult patients with CAD treated in the General Medicine Department at West China Hospital. All patients had chronic stable angina consistent with criteria of the Chinese Medical Association of Cardiovascular Disease Guide Exclusion criteria: (1) nonconformance with the diagnostic standards for chronic stable angina established by the Chinese Medical Association of Cardiovascular Epidemiology, (2) history of mental illness, (3) infection, fever, operation, serious heart failure, respiratory failure or acute stroke in the prior month and (4) inability to use a mobile phone that accepts SMS Randomised: n = 280, arm 1: 95, arm 2: 92, arm 3: 93 Number available for follow-up: n = 271. Nine withdrew for either unwillingness to complete (6) personal issues (3) arm 1 n = 4, arm 2 n = 2, arm 3 n = 3 Mean age in years (SD): arm 1 = 53.73 (7.20), arm 2 = 53.69 (7.74), arm 3 = 53.50 (7.62) Sex (% male): arm 1 = 70.33 arm 2 = 67.78, arm 3 = 67.78 Disease duration (average years): arm 1 = 3.02 years, arm 2 = 2.98, arm 3 = 2.94
Interventions	All patients received initial questionnaires at the hospital. The SMS group received medication reminders and educational materials via SMS. The SMS + Micro Letter group received medication reminders via SMS and educational materials via ML. We built a public ML platform, from which we regularly released CAD-related information, including the hazards and methods of preventing hyperlipidaemia, the role, scope, usage, method of use, and side effects of lipid-lowering drugs and other related information. Patients in the SMS + ML group had open access to all information on the ML platform. The phone group received a telephone call once a month to remind them of their medication schedule and upcoming appointments. After six months, we compared statin prescription adherence among the three groups Text type: Not stated
Outcomes	Primary outcome: adherence to statin medication using the Morisky Medication Adherence Scale (MMAS) Medication adherence: at baseline: Arm 1 2.88 (0.71), Arm 2 2.86 (0.71), Arm 3 2.86 (0.87), at six months: Arm 1 (SMS only compared to phone) OR 0.40 (0.18, 0.63)

Fang 2016 (Continued)

	Arm 2 (SMS + ML compared to phone) OR 0.07 (0.03, 0.15) Serious adverse events: Not discussed	
Notes		

Risk of bias

Bias	Authors' judgement	Support for judgement
Random sequence generation (selection bias)	Low risk	Patients were randomised using a computer-generated random number table
Allocation concealment (selection bias)	Unclear risk	Not discussed
Blinding of participants and personnel (performance bias) All outcomes	High risk	Not discussed but given nature of intervention unlikely
Blinding of outcome assessment (detection bias) All outcomes	Unclear risk	Not discussed
Incomplete outcome data (attrition bias) All outcomes	Low risk	Similar loss to follow-up in both groups
Selective reporting (reporting bias)	Unclear risk	Only one outcome, but no protocol
Other bias	Unclear risk	None discussed

Kamal 2015

Methods	Design: two-arm, parallel RCT Setting: Karachi, Pakistan Recruitment period: not stated Length of intervention: 2 months
Participants	Inclusion criteria: age greater than 18 years old; history of stroke(s) confirmed by neuroimaging at the time of the episode; more than 1 month since last episode of stroke; use of at least two drugs such as (but not limited to) antiplatelets, statins, antihypertensives to control risk factors of stroke; modified Rankin Score of 3 or less (so that they are able to operate mobile phones); possession of a personal cell phone that the patient has access to at all times. In the case of patients who do not own or are unable to use mobile phones, they must have a caregiver available at all times who possesses a cell phone; ability to receive, comprehend and reply to an SMS in English, Nastaleeq Urdu (local Urdu script) or Roman Urdu. In the case of patients who themselves are unable to receive, comprehend or reply to an SMS, they must have caregivers available at all times who could perform the above mentioned tasks Exclusion criteria: biological impairment in reading or responding to SMS in the caregiver such as (but not limited to) loss of vision, visual field cuts, aphasia in case the patient

Kamal 2015 (Continued)

	himself/herself is supposed to receive SMS; Diagnosed organ dysfunction or malignancy such as hepatic, renal or malignancy; plans to travel outside the country inside the two months following enrolment Randomised: n = 200. Intervention = 100, control = 100 Number available for follow-up: n = 162. Intervention arm: 17 lost to follow-up: 10 unwilling to come, 2 sick, 3 out of station 2 discontinued intervention. Control arm: 21 lost to follow-up: 17 unwilling to come, 4 out of station Mean age in years (SD): Control: 57.6 (1.3), intervention: 56 (1.5) Sex (% male): 67.5 % male (64% in control 71% in intervention) Disease duration: at least one month
Interventions	Intervention: In addition to the usual care, intervention group received automated SMS reminders customised to their individual prescription. The participants were required to respond to the SMS stating if they have taken their medicines. Moreover, twice weekly health information SMS were also sent to the intervention group. Health information SMS were customised according to medical and drug profile of every patient by the research team Control: patients received the usual standard of care provided at the centre for stroke patients. This primarily consisted of regular follow-up visits (as advised by their neurologist) with their stroke neurologist. In general, these were at 1, 3, 5,9,12 months after a stroke. Each patient was provided with a telephone number that could be used to reach the stroke team in case of an emergency and each patient was also reminded of their clinic appointments 1-2 days prior via SMS and/or phone Text type: automated- two-way "The messages were designed in a weekly schedule at preset days of the week for total 8 weeks e.g., Wednesday and Saturday week 1 for patient X. The timings were decided according to the prescription so that health messages do not collide with the reminder messages for that day. Usually 5 pm was found feasible for most participants. These messages did not ask for a reply. These health information SMS were codified by Michie's Taxonomy of Behavioural Change for repeatability"
Outcomes	Primary outcome: Change in medication adherence after 2 months using the Morisky Medication Adherence Scale (MMAS) Secondary Outcome: Change in blood pressure, acceptability of SMS Medication adherence: at baseline: Control 6.6 (0.17) Intervention 6.6 (0.16) at two months: Control 6.7 (1.32) Intervention 7.4 (0.93) Adjusted mean difference (adjusted for baseline, number of pills, dosing frequency, age, gender, employment status, education, use of alarms) 0.54 (95% CI 0.22, 0.85) Blood pressure The mean diastolic blood pressure in the intervention group was 2.6 mmHg (95 % CI; -5.5 to 0.15) lower compared to the usual care group Serious adverse events: Not discussed

Kamal 2015 (Continued)

Risk of bias		
Bias	Authors' judgement	Support for judgement
Random sequence generation (selection bias)	Low risk	Central randomised computer-generated sequence. The staff who randomised and those who assessed and those who delivered the intervention were separate
Allocation concealment (selection bias)	Low risk	Concealed in white envelopes
Blinding of participants and personnel (performance bias) All outcomes	High risk	Not discussed but based on intervention high risk
Blinding of outcome assessment (detection bias) All outcomes	Unclear risk	Only mention is that "The staff who randomized and those who assessed and those who delivered the intervention were separate"
Incomplete outcome data (attrition bias) All outcomes	High risk	20% lost to follow-up
Selective reporting (reporting bias)	Low risk	All primary outcomes reported on. Blood pressure not mentioned in protocol, but acceptability and patient satisfaction were
Other bias	Unclear risk	Nothing discussed

Khonsari 2015

Methods	Design: prospective, parallel, two-arm Setting: tertiary teaching hospital In Kuala Lumpar, Malaysia Recruitment period: 23 January 2013 to 23 February 2013 Length of intervention: 8 weeks
Participants	Inclusion criteria: ACS Exclusion criteria: no cell phone to receive text messages; were not discharged during the specified study timeline or were discharged to a care facility or transferred to another health care institution; were illiterate or unable to read text messages; were not available for the two-month period of the study (including being unavailable by phone and/or travelling out of the country); or had been diagnosed with cognitive impairment so that the informed consent process might be incomprehensible Randomised: n = 62, n = 31 intervention group, n = 31 control group Number available for follow-up: n = 31 intervention group, n = 29 control (n = 2 death) Mean age in years: intervention (56), control (59) Sex (% male): intervention (87.1), control (83.9)

Interventions	Intervention group: The participants randomised to the intervention group received text-message reminders based on the following template before every medication intake, starting the day after discharge: "[Mr/Ms] [Patient's Name], please take [Medication Quantity] tablet of [Medication Name] at [Time]". When the course of medication was completed (patients were given a 30-day dosage), a message was sent to remind the patients to come to the hospital and have their prescribed cardiac medications refilled. The SMS reminder service was continued until two months after discharge. The system is a web-based software where all tasks are handled automatically. Reminders were generated and sent to each participant in the intervention group before every cardiac medication intake in an 8-week programme. The researcher also followed up with the participants in the SMS group via telephone calls once per two weeks during the study to reassure the delivery of text messages, to enquire whether any emergency readmission was needed as well as to show up for their appointments Text type: Automated, one-way Control group: Usual care for ACS post-discharge including cardiac rehabilitation and follow-up appointments with the cardiologist, usually occurring at six or eight weeks following discharge	
Outcomes	Primary outcome : medication adherence, measured with eight-item Morisky Medication Adherence Scale (MMAS-8-item) Secondary outcomes : NYHA classification, death, hospital readmission rates, patient's perception on the automated short message service Medication adherence : intervention (64.5% (n = 20) high adherence; 16.1% (n = 5) low adherence); control (12.9% (n = 4) high adherence; 58.1% (n = 18) low adherence); risk of being low adherent among the control group is 4.09 times greater than the intervention group (RR = 4.09, 95%CI 1.82 to 9.18) Death : intervention (n = 0); control (n = 2) due to ACS complication	
Notes	Funding: "This research received no specific grant from any funding agency in the public, commercial, or not-for-profit sectors."	
Risk of bias		
Bias	Authors' judgement	Support for judgement
Random sequence generation (selection bias)	Unclear risk	No details reported
Allocation concealment (selection bias)	Unclear risk	No details reported
Blinding of participants and personnel (performance bias) All outcomes	High risk	"Due to the nature of the intervention, it was impossible to blind either the subjects or the researchers to the study group assignment."
Blinding of outcome assessment (detection bias) All outcomes	High risk	"To prevent potential bias in the results of the study, all participants were visited by cardiologists and cardiac rehabilitation

Khonsari 2015 (Continued)

		specialists who were unaware of the study group assignment to assess the participants' heart function status based on the New York Heart Association Functional Classification (NYHA) at the endpoint of the study" However, NYHA class was not an outcome of this review and no blinding of outcome assessors was done in relation to the other outcomes
Incomplete outcome data (attrition bias) All outcomes	Low risk	"intention-to-treat analysis was performed assuming that patients who were missing were categorised under the low medication adherence level as well as the last classification of heart functional status in the patient's most recent document."
Selective reporting (reporting bias)	Unclear risk	No trial registry entry or published pro- tocol found to compare planned with re- ported outcomes
Other bias	Low risk	No specific funding

Pandey 2014

Methods	Design: prospective, parallel, two-arm Setting: cardiac rehabilitation facility, country not reported Recruitment period: not reported Length of intervention: 12 months
Participants	Inclusion criteria: recently discharged after MI who were receiving care at a single cardiac rehabilitation facility; had to be on a once daily regimen of aspirin, a beta-blocker, an ACE or ARB and a statin Exclusion criteria: patients without cell phones and those unable to provide informed consent in English were excluded Randomised: n = 34, not separately reported for intervention and control group Number available for follow-up: n = 1 dropout of control group, no reason Mean age in years: total (63 in Pandey 2014, 64 in Pandey 2015), not separately reported for intervention and control group Sex (% male): total (59% in Pandey 2014 2014, 64% in Pandey 2015), not separately reported for intervention and control group
Interventions	Intervention group: daily text message reminders at the times they were to take their prescribed medication; "Please take your morning medication now" and indicated which medication they should take at that time Text Type: automated Control group: usual care

Pandey 2014 (Continued)

Outcomes	Primary outcome : medication adherence 12 months after randomisation assessed with self-reported logs Medication adherence: intervention (month 1 = 98%, month 12 = 90%); control (month 1 = 92%, month 12 = 70%)
Notes	Funding: not reported Publication: Published abstracts only (two different abstracts published with some differing information. Authors contacted on multiple occasions to clarify data, but have not responded)
Risk of bias	

Bias	Authors' judgement	Support for judgement
Random sequence generation (selection bias)	Unclear risk	No details reported
Allocation concealment (selection bias)	Unclear risk	No details reported
Blinding of participants and personnel (performance bias) All outcomes	High risk	No details reported but we made the assumption that given the nature of the intervention it was impossible to blind
Blinding of outcome assessment (detection bias) All outcomes	Unclear risk	No details reported
Incomplete outcome data (attrition bias) All outcomes	Low risk	"One patient in the control group dropped out and therefore did not have follow-up data."
Selective reporting (reporting bias)	Unclear risk	No trial registry entry or published protocol found to compare planned with reported outcomes
Other bias	High risk	Abstract publication only, no contact with authors possible, funding source unclear, differing details in two abstracts

Park 2014a

Methods	Design: prospective, parallel, three-arm
	Setting: non-profit community hospital, Northern California, USA
	Recruitment period: April 2012 to March 2013
	Length of intervention: 30 days

Participants	Inclusion criteria: ≥21 years of age, hospitalised for non-ST elevation MI, ST elevation MI or PCI, prescribed an antiplatelet medication [thienopyridine class of ADP receptor inhibitors and/or a cycloozygenase inhibitor (i.e. aspirin), prescribed a statin medication (HMG-CoA reductase inhibitors), owned a mobile phone with text messaging capability and were able to speak, read, and understand English Exclusion criteria: cognitive impairment that limited ability to understand and complete questionnaires, and inability to operate a mobile phone Randomised: n = 90 total, n = 30 intervention group 1, n = 30 intervention group 2, n = 30 control group Number available for follow-up: n = 84, n = 28 intervention group 1 (n = 2 lost to follow-up, withdrew due to illness), n = 28 intervention group 2 (n = 2 lost to follow-up, of which n = 1 withdrew due to busy schedule and n = 1 withdrew due to illness), n = 28 control group (n = 2 lost to follow = up, of which n = 1 due to privacy request and n = 1 was unable to contact) Mean age in years (SD): 59.2 total, 58.2 (10.6) intervention group 1, 58.3 (8.5) intervention group 2, 61.1 (9.1) control group Sex (% male): 76 total, 76.7 intervention group 1, 66.7 intervention group 2, 83.3 control group
Interventions	Intervention group 1: text messages for medication reminders and health education; The medication reminders were two-way, requiring patients to respond back to confirm receipt. They were delivered, twice daily, at times selected by the patients that correlated with their medication schedule). An example of a medication reminder was, "John, take Plavix 75 mg at 9:00 AM. Respond with 1." Intervention group 2: text messages for health education; health education messages were one-way educational health messages on cardiovascular risk reduction on Monday, Wednesday, and Friday at 2 PM Text type: sent from a customisable program through CareSpeak Communications "mobile Health manager" platform (New Jersey), two-way Control group: no text messages For the purpose of the review, the two intervention arms were compared - intervention group 1 (intervention), intervention group 2 (control)
Outcomes	Primary outcome: medication adherence, measured by Medication Event Monitoring System (opening of he two electronic pill bottles provided a time-stamp corresponding with medication self-administration), responses to messages and MMAS-8, a self-report measure completed at baseline and follow-up Secondary outcomes: feasibility and patient satisfaction, assessed by successful execution of the intervention, patient participation, and by the Mobile Phone use Questionnaire (developed for this study) Medication adherence: MEMS, per cent (SD) doses taken on schedule in % (SD) (antiplatelets): Intervention group (analysed n = 24): 86.2 (15.4), control group (analysed n = 19): 85.7 (18.2) MEMS, per cent (SD) doses taken on schedule in % (SD) (statins): Intervention group (analysed n = 24): 84.1 (19.4), control group (analysed n = 20): 79.7 (19.3) responses to messages, mean response rate in % (SD) (antiplatelets): M = 90.2 (9) responses to messages, mean response rate in % (SD) (statins): M = 83.4 (15.8) MMAS-8 score (SD): intervention group (analysed n = 28): baseline 6.20 (1.66), follow-

Park 2014a (Continued)

	up 6.43 (1.22), control group (a (1.49)	analysed n = 28): baseline 5.85 (2.10), follow-up 6.73
Notes	Funding: research materials from not-for profit organisations, for-profit organisation provided use of the mobile Health manager platform	
Risk of bias		
Bias	Authors' judgement	Support for judgement
Random sequence generation (selection bias)	Low risk	"Group assignment was generated by ran- dom allocation sequence using blocks of six that was prepared by a biostatistician."
Allocation concealment (selection bias)	Low risk	"sealed opaque envelopes"; "The PI assigned patients to their groups by distributing envelopes in consecutive, numbered order."
Blinding of participants and personnel (performance bias) All outcomes	High risk	"Due to the nature of the study design the PI and patients could not be blinded to the intervention once group assignment was determined."
Blinding of outcome assessment (detection bias) All outcomes	Unclear risk	No details reported
Incomplete outcome data (attrition bias) All outcomes	Low risk	Loss-to follow-up equal in both groups in- cluded in the analyses
Selective reporting (reporting bias)	Unclear risk	No trial registry entry or published pro- tocol available (confirmed by author via email)
Other bias	High risk	For-profit organisation provided use of the mobile Health manager platform
Quilici 2013		
Methods	Design: prospective, parallel, two-arm Setting: not reported Recruitment period: Length of intervention: 1 month/30 days	
Participants	Inclusion criteria: patients were considered eligible to enter the study if they undergone coronary stenting for ACS with good in-hospital aspirin response defined by arachidonic	

acid induced platelet aggregation (AA-Ag) lower than 30%. Participants needed to own

Quilici 2013 (Continued)

	were discharged with a prescription of aspir with educational sessions highlighting the cians' recommendations. Patients, randomi personalised SMS reminding aspirin intake Exclusion criteria: not reported Randomised: n = 521 total, n = 262 interv	vention group, n = 259 control group 0 intervention group (n = 12 withdrew, no thdrew, no reasons) cion group, 64 (10) control group
Interventions	Intervention group: patients received daily personalised SMS reminding of aspirin intake, with different formulation every day Text Type: personalised computer-generated Control group: standard care	
Outcomes	Primary outcome : aspirin adherence, measured by self-report (oral and paper questionnaire) and platelet function testing, good adherence was defined as more than 95% of prescribed doses in the past 30 days Medication adherence : self-report - adherence (%): 96.4 (in text), 97.2 (in fig 2) in intervention group, 93.6 (in text), 92.8 (in table 2) in control group platelet testing - adherence (%): 94.8 in intervention group, 88.8 in control group (OR for non-adherence: 0.43, 95% CI 0.22 to 0.86) Adverse events : 20/41 non-adherent participants stopped the medication "because of side effects, mainly bleeding"	
Notes	Funding: not reported Publication: Published letter to the editor, outcome data for self-reported non-adherence differs between text and Figure 2	
Risk of bias		
Bias	Authors' judgement	Support for judgement
Random sequence generation (selection bias)	Unclear risk	No details reported
Allocation concealment (selection bias)	Unclear risk	No details reported
Blinding of participants and personnel (performance bias) All outcomes	High risk	No details reported but we made the assumption that given the nature of the intervention it was impossible to blind
Blinding of outcome assessment (detection bias) All outcomes	Unclear risk	No details reported

Quilici 2013 (Continued)

Incomplete outcome data (attrition bias) All outcomes	Low risk	Loss to follow-up similar in both groups
Selective reporting (reporting bias)	High risk	Minimal data, no trial protocol found
Other bias	High risk	Ooutcome data for self-reported non-adherence differ between text and Figure 2

ACE: angiotensin-converting enzyme ACS: acute coronary syndrome ADP: Adenosine diphosphate ARBs: angiotensin receptor blockers

BMI: body mass index
CAD: coronary artery disease
CHD: coronary heart disease
CI: confidence interval
CR: cardiac rehabilitation
LDL: low-density lipoprotein
MI: myocardial infarction

PCI: percutaneous coronary intervention RCT: randomised controlled trial

RR: risk ratio

Characteristics of excluded studies [ordered by study ID]

Study	Reason for exclusion
ACTRN12611000388910	Wrong outcomes
ACTRN12611001196932	Wrong intervention
Anonymous 1998	Wrong study design
Anonymous 2008	Wrong intervention
Antypas 2014	Wrong outcome
Bekelman 2013	Wrong intervention
Bendelac 2014	Wrong intervention
Blasco 2012	Wrong outcome
Bobrow 2016	Wrong patient population (primary prevention)

(Continued)

Boroumand 2016 Wrong outcome Bove 2010 Wrong intervention Brath 2013 Wrong study design Capomolla 2005 wrong intervention Dale 2015c Wrong outcome de Jongh 2012 Systematic review Ferrante 2010 Wrong intervention Frederix 2015 Wrong outcome fruhwald 2009 Wrong intervention Gill 2013 Wrong intervention Goldstein 2014 Intervention is an App, not an SMS Golshahi 2015 Wrong outcome Karanam 2012 Wrong outcome Karanam 2012 Wrong intervention Kashem 2006 Wrong intervention Kashem 2008 Wrong intervention Kiselev 2011 Wrong intervention Kulshreshtha 2010 Wrong intervention Lambert-Kerzner 2012 Wrong intervention Lambert-Kerzner 2016 Not a RCT Liew 2009 Wrong outcome (non-attendance)		
Brarh 2013 Wrong patient population Buis 2015 Wrong study design Capomolla 2005 wrong intervention Dale 2015c Wrong outcome de Jongh 2012 Systematic review Ferrante 2010 Wrong intervention Frederix 2015 Wrong outcome Fruhwald 2009 Wrong intervention Gill 2013 Wrong intervention Goldstein 2014 Intervention is an App, not an SMS Golshahi 2015 Wrong outcome Karanam 2012 Wrong intervention Karhula 2015 Wrong intervention Karhula 2015 Wrong intervention Karhula 2015 Wrong intervention Karhula 2015 Wrong intervention Kashem 2006 Wrong intervention Kashem 2008 Wrong intervention Kiselev 2011 Wrong study design Kulshreshtha 2010 Wrong intervention Lambert-Kerzner 2012 Wrong intervention Lambert-Kerzner 2012 Wrong intervention	Boroumand 2016	Wrong outcome
Buis 2015 Wrong study design Capomolla 2005 wrong intervention Dale 2015c Wrong outcome de Jongh 2012 Systematic review Ferrante 2010 Wrong intervention Frederix 2015 Wrong outcome Fruhwald 2009 Wrong intervention Gill 2013 Wrong intervention Goldstein 2014 Intervention is an App, not an SMS Golshahi 2015 Wrong patient population (primary prevention) Hickey 2016 Wrong outcome Karanam 2012 Wrong intervention Karhula 2015 Wrong intervention Kashem 2006 Wrong intervention Kashem 2008 Wrong intervention Kiselev 2011 Wrong study design Kulshreshtha 2010 Wrong intervention Lauffenburger 2016 Not a RCT	Bove 2010	Wrong intervention
Capomolla 2005 wrong intervention Dale 2015c Wrong outcome de Jongh 2012 Systematic review Ferrante 2010 Wrong intervention Frederix 2015 Wrong outcome Fruhwald 2009 Wrong intervention Gill 2013 Wrong intervention Goldstein 2014 Intervention is an App, not an SMS Golshahi 2015 Wrong patient population (primary prevention) Hickey 2016 Wrong outcome Karanam 2012 Wrong intervention Karhula 2015 Wrong intervention Kashem 2006 Wrong intervention Kashem 2006 Wrong intervention Kashem 2008 Wrong intervention Kiselev 2011 Wrong study design Kulshreshtha 2010 Wrong intervention Lauffenburger 2016 Not a RCT	Brath 2013	Wrong patient population
Dale 2015c Wrong outcome de Jongh 2012 Systematic review Ferrante 2010 Wrong intervention Frederix 2015 Wrong outcome Fruhwald 2009 Wrong intervention Gill 2013 Wrong intervention Goldstein 2014 Intervention is an App, not an SMS Golshahi 2015 Wrong patient population (primary prevention) Hickey 2016 Wrong outcome Karanam 2012 Wrong intervention Karhula 2015 Wrong intervention Kashem 2006 Wrong intervention Kashem 2008 Wrong intervention Kiselev 2011 Wrong study design Kulshreshtha 2010 Wrong intervention Lauffenburger 2016 Not a RCT	Buis 2015	Wrong study design
Ferrante 2010 Wrong intervention Frederix 2015 Wrong outcome Fruhwald 2009 Wrong intervention Gill 2013 Wrong intervention Goldstein 2014 Intervention is an App, not an SMS Golshahi 2015 Wrong patient population (primary prevention) Hickey 2016 Wrong outcome Karanam 2012 Wrong intervention Karhula 2015 Wrong intervention Kashem 2006 Wrong intervention Kashem 2006 Wrong intervention Kashem 2008 Wrong intervention Kiselev 2011 Wrong study design Kulshreshtha 2010 Wrong intervention Lambert-Kerzner 2012 Wrong intervention Lauffenburger 2016 Not a RCT	Capomolla 2005	wrong intervention
Ferante 2010 Wrong intervention Frederix 2015 Wrong outcome Fruhwald 2009 Wrong intervention Gill 2013 Wrong intervention Goldstein 2014 Intervention is an App, not an SMS Golshahi 2015 Wrong patient population (primary prevention) Hickey 2016 Wrong outcome Karanam 2012 Wrong intervention Kashem 2006 Wrong intervention Kashem 2008 Wrong intervention Kiselev 2011 Wrong study design Kulshreshtha 2010 Wrong intervention Lambert-Kerzner 2012 Wrong intervention Lauffenburger 2016 Not a RCT	Dale 2015c	Wrong outcome
Frederix 2015 Wrong outcome Fruhwald 2009 Wrong intervention Gill 2013 Wrong intervention Goldstein 2014 Intervention is an App, not an SMS Golshahi 2015 Wrong patient population (primary prevention) Hickey 2016 Wrong outcome Karanam 2012 Wrong intervention Karhula 2015 Wrong intervention Kashem 2006 Wrong intervention Kashem 2008 Wrong intervention Kiselev 2011 Wrong study design Kulshreshtha 2010 Wrong intervention Lambert-Kerzner 2012 Wrong intervention Lauffenburger 2016 Not a RCT	de Jongh 2012	Systematic review
Fruhwald 2009 Wrong intervention Gill 2013 Wrong intervention Goldstein 2014 Intervention is an App, not an SMS Golshahi 2015 Wrong patient population (primary prevention) Hickey 2016 Wrong outcome Karanam 2012 Wrong intervention Karhula 2015 Wrong intervention Kashem 2006 Wrong intervention Kashem 2008 Wrong intervention Kiselev 2011 Wrong study design Kulshreshtha 2010 Wrong intervention Lambert-Kerzner 2012 Wrong intervention Lambert-Kerzner 2016 Not a RCT	Ferrante 2010	Wrong intervention
Gill 2013 Wrong intervention Goldstein 2014 Intervention is an App, not an SMS Golshahi 2015 Wrong patient population (primary prevention) Hickey 2016 Wrong outcome Karanam 2012 Wrong intervention Karhula 2015 Wrong intervention Kashem 2006 Wrong intervention Kashem 2008 Wrong intervention Kiselev 2011 Wrong study design Kulshreshtha 2010 Wrong intervention Lambert-Kerzner 2012 Wrong intervention Lauffenburger 2016 Not a RCT	Frederix 2015	Wrong outcome
Goldstein 2014 Intervention is an App, not an SMS Golshahi 2015 Wrong patient population (primary prevention) Hickey 2016 Wrong outcome Karanam 2012 Wrong intervention Karhula 2015 Wrong intervention Kashem 2006 Wrong intervention Kashem 2008 Wrong intervention Kiselev 2011 Wrong study design Kulshreshtha 2010 Wrong intervention Lambert-Kerzner 2012 Wrong intervention Lauffenburger 2016 Not a RCT	Fruhwald 2009	Wrong intervention
Golshahi 2015 Wrong patient population (primary prevention) Hickey 2016 Wrong outcome Karanam 2012 Wrong intervention Karhula 2015 Wrong intervention Kashem 2006 Wrong intervention Kashem 2008 Wrong intervention Kiselev 2011 Wrong study design Kulshreshtha 2010 Wrong intervention Lambert-Kerzner 2012 Wrong intervention Lauffenburger 2016 Not a RCT	Gill 2013	Wrong intervention
Hickey 2016 Wrong outcome Karanam 2012 Wrong intervention Karhula 2015 Wrong intervention Kashem 2006 Wrong intervention Kashem 2008 Wrong intervention Kiselev 2011 Wrong study design Kulshreshtha 2010 Wrong intervention Lambert-Kerzner 2012 Wrong intervention Lauffenburger 2016 Not a RCT	Goldstein 2014	Intervention is an App, not an SMS
Karanam 2012 Wrong intervention Karhula 2015 Wrong intervention Kashem 2006 Wrong intervention Kashem 2008 Wrong intervention Kiselev 2011 Wrong study design Kulshreshtha 2010 Wrong intervention Lambert-Kerzner 2012 Wrong intervention Lauffenburger 2016 Not a RCT	Golshahi 2015	Wrong patient population (primary prevention)
Karhula 2015 Wrong intervention Kashem 2006 Wrong intervention Kashem 2008 Wrong intervention Kiselev 2011 Wrong study design Kulshreshtha 2010 Wrong intervention Lambert-Kerzner 2012 Wrong intervention Lauffenburger 2016 Not a RCT	Hickey 2016	Wrong outcome
Kashem 2006 Wrong intervention Kashem 2008 Wrong intervention Kiselev 2011 Wrong study design Kulshreshtha 2010 Wrong intervention Lambert-Kerzner 2012 Wrong intervention Lauffenburger 2016 Not a RCT	Karanam 2012	Wrong intervention
Kashem 2008 Wrong intervention Kiselev 2011 Wrong study design Kulshreshtha 2010 Wrong intervention Lambert-Kerzner 2012 Wrong intervention Lauffenburger 2016 Not a RCT	Karhula 2015	Wrong intervention
Kiselev 2011 Wrong study design Kulshreshtha 2010 Wrong intervention Lambert-Kerzner 2012 Wrong intervention Lauffenburger 2016 Not a RCT	Kashem 2006	Wrong intervention
Kulshreshtha 2010 Wrong intervention Lambert-Kerzner 2012 Wrong intervention Lauffenburger 2016 Not a RCT	Kashem 2008	Wrong intervention
Lambert-Kerzner 2012 Wrong intervention Lauffenburger 2016 Not a RCT	Kiselev 2011	Wrong study design
Lauffenburger 2016 Not a RCT	Kulshreshtha 2010	Wrong intervention
	Lambert-Kerzner 2012	Wrong intervention
Liew 2009 Wrong outcome (non-attendance)	Lauffenburger 2016	Not a RCT
	Liew 2009	Wrong outcome (non-attendance)

(Continued)

Lounsbury 2015	Wrong study design
Maddison 2015	Wrong outcomes
Mortara 2006	Wrong intervention
NCT01752192	Wrong intervention
NCT02377960	Patient population hypertensive patients
Owolabi 2014	Wrong outcomes
Patel 2013	Wrong patient population
Patnaik 2014	Wrong patient population (primary prevention)
Petrella 2014	Wrong intervention
Piette 2015	Wrong patient population
Raiman 2013	Less than 50% of patients were for secondary prevention. Contacted authors, but unable to provide data on subgroup
Sahu 2014a	Systematic review
Saywell 2012	Wrong intervention
Scalvini 2004	Wrong intervention
Schiff 2010	Editorial
Seto 2011	Wrong intervention
Seto 2012	Wrong intervention
Snoek 2016	Wrong intervention
Tulder 2014	Wrong intervention
Varleta 2014	Wrong patient population
Varnfield 2012	Wrong intervention
Varnfield 2014	Wrong outcomes
Vodopivec-Jamsek 2012	Systematic review

(Continued)

Walters 2012	Wrong outcomes
Wolf 2016	Wrong intervention
Yoo 2009	Wrong patient population
Yu 2015	Wrong intervention
Yudi 2016	Wrong intervention

RCT: randomised controlled trial

Characteristics of ongoing studies [ordered by study ID]

ACTRN12616000422426

Trial name or title	Text4Heart Partnership
Methods	Design: Prospective, parallel RCT Setting: Auckland, New Zealand
Participants	Expected: 330 Inclusion criteria: Aged 18-80, A documented diagnosis of an acute coronary syndrome (including myocardial infarction [MI], unstable angina) or percutaneous coronary revascularisation procedure, are 18 years or older, eligible for cardiac rehabilitation Exclusion criteria: Untreated ventricular tachycardia, severe heart failure, life threatening co-existing disease with life expectancy < 1 year, and significant exercise limitations other than cardiovascular disease
Interventions	Intervention :Each participant in the intervention group will receive at minimum the basic heart health CR program, consisting of 5 messages per week for 6 months. The general heart health messages provide overall advice and support on undertaking lifestyle change, including, taking medication, being physically active, eating healthy, and reducing alcohol consumption. One message per week on each topic is delivered for the entire six months Control group : Participants in the control arm will be offered the standard outpatient CR programme provided by each hospital, which involves support and education provision to discharged patients, with supervised exercise offered at all three participating hospitals for those wishing to participate (Phase 2 CR usually of 6-12 weeks duration). During Phase 3, participants are encouraged to continue with their lifestyle changes and join a cardiac club. Heart Guide Aotearoa is also offered at the discretion of cardiac nurses. Given the proven effectiveness of CR, it would be unethical not to offer usual CR to all participants; therefore the Intervention arm participants will be advised that they are able to access the usual CR programme in addition to the mHealth intervention, if they wish to do so
Outcomes	Primary outcome : Proportion of participants adhering to medication at 24 weeks. The medication adherence measure in this trial will be prescription record-assessed adherence, defined as: a dispensed medication ratio of 80% for each of the classes of medications consistent with guideline recommended therapy (e.g., antiplatelet,

ACTRN12616000422426 (Continued)

	statin, and blood pressure lowering therapy, ACE-inhibitor and or a beta blocker) Secondary outcomes: Adherence to recommended lifestyle behaviours, self-report medication adherence, patient engagement, cost-effectiveness
Starting date	18/04/2016
Contact information	Ralph Madison National Institure for Health Innovation, The Unviersity of Auckland Private Bag 92019, Wellesley Street, Auckland, 1001
Notes	

Chow 2015	
Trial name or title	Tobacco, EXercise and dieT MEssages (TEXT ME): The effect of a semi-personalised lifestyle reminder text message intervention on cardiovascular risk factors in patients with cardiovascular disease and those who are at high risk of cardiovascular disease
Methods	Design: prospective, parallel Setting: large tertiary referral centre and university teaching hospital in Sydney, Australia Follow-up: six months
Participants	Inclusion criteria: older than 18 years, had documented CHD, and were able to provide informed consent. CHD defined as documented prior MI, coronary artery bypass graft surgery, PCI or 50% or greater stenosis in at least 1 major epicardial vessel on coronary angiography Exclusion criteria: did not have an active mobile phone or sufficient English language proficiency to read text messages Randomized: 710 randomised, n = 352 intervention group, n = 358 control group Number available for follow-up: n = 319 analysed in intervention group (n = 7 requested to stop, n = 4 died during intervention period, n = 2 unable to contact at 6 months follow-up, n = 20 excluded due to missing LDL-C measures at baseline, 6 months or both), n = 333 analysed in control group (n = 3 unable to contact at 6 months, n = 1 died prior to 6 months follow-up, n = 21 excluded due to missing LDL-C measures at baseline, 6 months or both) Mean age in years (SD): 59 (41-75) Sex (% male):
Interventions	Both groups received 3 study management text messages providing them with their allocation assignment, study contact details, and a reminder prior to the follow-up appointment Intervention group: Participants received, in addition to usual care, the 6-month prevention program of approximately 96 messages. Four text messages per week about medicines, general health information, diet, physical activity and smoking cessation (where applicable). Text messages were semi-personalised (addressed to participant's preferred name). Each message was sent on 4 to 5 randomly selected weekdays and arrived at random times of the day during working hours. The message management program selected messages for each participant at random from a bank of messages. Participants were told not to respond to messages Control group: Control participants received usual care, which generally included community follow-up with the majority referred to inpatient cardiac rehabilitation, as determined by their usual physicians

Chow 2015 (Continued)

Outcomes	Primary outcome: low-density lipoprotein cholesterol (LDL-C) - fasting blood sample, level at 6 months, analysed by local laboratories Secondary outcomes: systolic blood pressure (measured using electronic device), body mass index (BMI), physical activity (Global Physical Activity Questionnaire), smoking status, heart rate (measured using electronic device), waist circumference, proportions of patients taking
Starting date	
Contact information	A/Prof Clara Chow, cchow@georgeinstitute.org.au
Notes	As it was not clear from paper, we emailed authors who confirmed that all participants received texts about adherence to medications. The authors also stated that medication adherence data are planned to be published as a sub-analysis Trial registry number: ACTRN12611000161921

NCT01642355

Trial name or title	Investigation of Motivational interviewing and Prevention consults to Achieve Cardiovascular Targets (IM-PACT)
Methods	Design: Randomised controlled trial
Participants	Estimated enrolment: 400 Inclusion Criteria: • At least 21 years of age or older • Particiants scheduled to undergo a percutaneous coronary or peripheral vascular intervention • Patients must have the ability to understand and the willingness to sign a written informed consent document Exclusion Criteria: • Life expectancy less than 1 year • Inability to walk
Interventions	Study conducted: USA

No Intervention: Usual Care: includes physician assistant and/or nurse-based medical and lifestyle recommendations in consultation with cardiac catheterisation attending or patient's clinical cardiologist to potentially improve the patient's medical and lifestyle regimen. Relevant educational material is routinely distributed to patients

Active Comparator: Prevention consult in addition to usual care, patients will receive a prevention consult by a prevention fellow and attending following their intervention. The consult will include guideline-based medical recommendations for optimisation of the patient's medical regimen targeting dyslipidaemia, hypertension and diabetes. In addition, each patient will be educated on the cardiovascular disease process and given detailed lifestyle recommendations on physical activity, improved nutrition, smoking cessation and medication adherence

Active Comparator: Consult & Behavioural Intervention In addition to usual care and prevention consult (as detailed above), patients will receive a full motivational intervention program by a trained motivational coach and text messages over 6 months

Outcomes	Primary Outcome Measures: Reduction of Non-HDL cholesterol [Time Frame: 6 months] Secondary Outcome Measures: Lipids [Time Frame: 6 months] - LDL-C, HDL, triglycerides Metabolic risk factors [Time Frame: 6 months] - weight, BMI, HbA1C, abdominal circumference Physical Activity [Time Frame: 6 months] - Yale Physical Activity assessment (Part 2) Nutrition [Time Frame: 6 months] - Northwest Lipid Research Clinic (NWLRC) Fat Intake Score and fruit and vegetable assessment questions Medication Adherence [Time Frame: 6 months] - Morisky-4 medication adherence survey Optimal medical regimen [Time Frame: 6 months] - assessment of lipid-lowering and cardiovascular medication regimen Quality of life [Time Frame: 6 months] - Euro Qual 5D survey Smoking cessation [Time Frame: 6 months] - Patient-based Assessment and Counseling for Physical Activity and Nutrition (PACE) smoking assessment Cardiovascular risk [Time Frame: 6 months] - cardiovascular risk assessment score (i.e. Framingham) Cardiovascular events [Time Frame: 5 years] - cardiovascular events and hospitalisations reported by phone call follow-up to 5 years					
Starting date	June 2012					
Contact information	Ramsha Jabbar, Ramsha.Jabbar@nyumc.org Eugenia Gianos, eugenia.gianos@nyumc.org					
Notes	This study has been completed but no results have been identified with the search					
NCT02336919						
Trial name or title	The use of texting messaging to improve the hospital-community transition and prevent readmission in patients with cardiovascular disease (Txt2Prevent)					
Methods	Randomised efficacy study with parallel assignment Masking: Single-blind (Investigator) Study location: Canada					
Participants	Estimated enrolment: 75 Inclusion criteria: • Are acute coronary syndrome patients on the non-surgical ward who will be discharged home • Own a phone with text-messaging capabilities and have the ability to access new text messages • Have the ability to provide informed consent • Hhave the ability to read and understand English					
Interventions	In addition to usual discharge treatment, the intervention arm will receive instructions and information for acute coronary syndrome patients as well as the Txt2Prevent text-messaging program. The program will include a variety of topics such as standard follow-up care reminders as well as general self-management and healthy living texts. There will be two streams, one for current/recent smokers and one for non-smokers. Texts will be sent out every 1-3 days for 60 days. All participants in the same stream will receive the same texts in the same order					

NCT02336919 (Continued)

Outcomes	Primary Outcome: Self-management Secondary Outcomes: Medication adherence, health-related quality of life, hospital readmissions, mortality
Starting date	September 2015
Contact information	Contact: Scott Lear 604-682-2344 ext 62778 SLear@providencehealth.bc.ca Contact: Emily Ross, 604-682-2344 ext 64874 SLear@providencehealth.bc.ca
Notes	

NCT02354040

Trial name or title	TalkingRx
Methods	Randomised parallel arm study
Participants	Estimated enrolment: 200 Inclusion criteria: • Adult men and women ,18 years old • Ischaemic stroke or CAD, which is stable and outpatient-based • Own cell phone
Interventions	Study conducted in Pakistan. Assigned to receive Health Literacy and Reminder Updates via the IT-based intervention Talking Rx, in addition to Usual Care for patients in the intervention group. The physician-written prescription for antiplatelets and statins will be transferred on an OMR sheet and will be scanned. The information on the prescription (dose, name of the medication, duration, route or any other special instruction) will be sent to the patients via a text and a voice SMS (in Urdu language). The patients also receive an individualised code that helps them request for repeated reminders for their medication timings. However, a weekly medication reminder SMS will be sent to the patients in the intervention arm
Outcomes	Primary outcome: Medication adherence Secondary outcome: Health literacy
Starting date	March 2015
Contact information	Dr. Ayeesha Kamran Kamal, Aga Khan University, Karachi, Pakistan
Notes	The study has been completed but no study results were available at the time of search

NCT02783287

Trial name or title	The impact of text messaging on medication adherence and exercise regimen among post-myocardial infarction patients
Methods	Design: Parallel randomised control trial Setting: Cambridge Cardiac Rehabilitation in Ontario, Canada
Participants	84 participants aged 18 years and older Inclusion Criteria: • Post-MI hospital discharge within 2 weeks • Enrolled in cardiac rehabilitation • Prescribed antiplatelets, beta-blockers, ACE-inhibitors or ARBs, and/or statins on 1x/day regimen (for medication adherence trial) • Prescribed exercise regimen (for exercise trial) • Ability to read and write English • Possession of a cell phone with text messaging capability Exclusion Criteria: • Age < 18 • Incarcerated individuals • Unable to read and write English • Not in possession of a cell phone • Patients prescribed medication regimen > 1x/day
Interventions	2 trials: medication adherence and exercise adherence Intervention Text message reminder for medication adherence Patients randomised to this arm receive one text message per day (at the scheduled time) reminding them to take their medication control: Usual care for medication adherence.
Outcomes	Primary Outcomes: Medication adherence (Time Frame: 12 months), Exercise frequency (Time Frame: 12 months) Secondary Outcomes: Exercise duration (Time Frame: 12 months), Full medication adherence (Time Frame: 12 months)
Starting date	January 2012
Contact information	Niteesh K Choudhry, MD, PhD Brigham and Women's hospital
Notes	This study has been completed but no results were available at the time of search. This study was sponsored by Brigham and Women's Hospital, Boston, Massachusetts

NCT02883842

Trial name or title	China PEACE 3: Cardiovascular Health And Texting-Diabetes Mellitus (CHAT-DM) Study
Methods	Design: Parallel RCT Setting: Fuwai Hospital Beijing, China
Participants	Patients 19-90 years Inclusion Criteria: Participants with coronary artery disease defined as history of myocardial infarction and percutaneous coronary intervention (PCI), history of diabetes, capability to read and send text messages Exclusion Criteria: assumed poor adherence, do not have an active mobile phone
Interventions	Intervention: Patients will receive regular semi-personalised text messages for 12 months. Each participants will receive 6 text messages per week, which will be sent at random times of the day (9.00 am, 12 noon, 4.00 pm). They will receive one general messages, one hypertension message, one glucose control message, one lifestyle message, one medication adherence message and one physical activity message per week Control: Participants in the control group will receive 2 thank-you messages per month and undertake routine clinical practice
Outcomes	Primary Outcomes: Change in glucose level measured by HbA1C level (Time Frame: 6 months; 12 months) Secondary Outcomes: Change in BMI according to national standards (Time Frame: 6 months; 12 months), Change in systolic blood pressure obtained in office during each interview (Time Frame: 6 months; 12 months), Change in level of physical activity measured via International Physical Activity Questionnaire (IPAQ) scale (Time Frame: 6 months; 12 months), Change in medication adherence measured via Morisky scale (Time Frame: 6 months; 12 months)
Starting date	August 2016
Contact information	Xin Zheng, MD, PhD xin.zheng@fwoxford.org
Notes	Sponsor: China National Center for Cardiovascular Diseases

NCT02888769

Trial name or title	Cardiovascular Health And Texting (CHAT) Study
Methods	Design: Parallel RCT
Participants	Patients 19-90 years Inclusion Criteria: Participants with CAD defined as history of MI and percutaneous coronary intervention (PCI), capability to read and send text messages Exclusion Criteria: History of diabetes, assumed poor adherence, do not have an active mobile phone
Interventions	Intervention: Patients will receive regular semi-personalised text messages for 12 months. Each participants will receive 6 text messages per week, which will be sent at random times of the day (9.00am, 12noon, 4.00pm). Non-smokers will receive two general messages, two hypertension messages, one medication adherence message and one physical activity message per week. Smokers will receive one general message, two

NCT02888769 (Continued)

	hypertension messages, one medication adherence message, one physical activity message and one smoking cessation message per week Control: Participants in the control group will receive 2 thank-you messages per month and undertake routine clinical practice
Outcomes	Primary Outcome: Change in systolic blood pressure obtained in office during each interview (Time Frame: Baseline; 6months; 12 months) Secondary Outcomes: Change in level of physical activity measured via International Physical Activity Questionnaire (IPAQ) scale (Time Frame: Baseline; 6months; 12 months), Change in medication adherence measured via Morisky scale (Time Frame: Baseline; 6months; 12 months), Change in proportion of non-smokers (Time Frame: Baseline; 6months; 12 months)
Starting date	August 2016
Contact information	Xin Zheng, MD, PhD xin.zheng@fwoxford.org
Notes	Sponsor: China National Center for Cardiovascular Diseases

ACE: angiotensin-converting enzyme ARBs: angiotensin receptor blockers

BMI: body mass index CAD: coronary artery disease CHD: coronary heart disease CR: cardiac rehabilitation HDL-C: high-density lipoprotein

LDL-C: low-density lipoprotein cholesterol

MI: myocardial infarctionPCI: percutaneous coronary intervention

RCT: randomised controlled trial

DATA AND ANALYSES

This review has no analyses.

ADDITIONAL TABLES

Table 1. SMS development

	Dale 2015a ¹	Khonsari 2015 ¹	Pandey 2014	Park 2014a ¹	Quilici 2013	Fang 2016	Kamal 2015
SMS = reminder	No	Yes	no contact de- tails available	Yes	emailed 18/4/ 2016	emailed 18/01/2017)	yes
Description of process to design SMS	"We created and refined the Text4Heart intervention through formative and pretesting studies following the mHealth Development and Evaluation Framework." (Dale 2014a) Also another study that helped inform the physical activity component (Dale 2015c).	based on the World Health Organization (WHO) multidimensional adherence model (WHO 2003b). In constructing the content of the text messages, we focused on the most common reasons for medication non-adherence based on the	No information		No information		

 Table 1. SMS development
 (Continued)

		instructions: meds name, dosage and timing) (Gadkari 2012).				
Evaluation of causes for non-adherence	No	According to the study method, patients were recruited during an admission for ACS prior to discharge from the cardiology ward. It means that all patients were primarily diagnosed with ACS without any experience of taking cardiac medications. Therefore, evaluating causes for non-adherence in the target population was not applicable.	No information		No information	-
	were based on social cognitive		No Information	-	No information	

Table 1. SMS development (Continued)

		It is emphasised that no single determinant is responsible for non-adherence to treatment because the adherence phenomenon is multidimensional and results from the interplay of five sets of factors (dimensions) including: A. Social and economic factors, B. Therapy-related factors, C. Condition-related factors, D. Healthcare team and system-related factors and E. Patient-related factors.			
Used behaviour- change tech- niques to de- velop SMS	Yes - All messages were coded according to their theoretical construct and corresponding BCT	ment of the au- tomated SMS reminder system in this	No information	No information	7

 Table 1. SMS development
 (Continued)

		improving a behaviour (Ebbinghaus 1885)				
according	No, but participants could pick messages on the health behaviour they were most interested in changing (Physical activity, healthy eating, smoking cessation, or stress management). Messages were also personalised with participant's preferred name.	No	No information	-	No information	
	pilot tested the healthy eating messages. Feed- back from par- ticipants was	intervention with a sample size of ten car- diac patients during the first stage of	No information		No information	

¹Text in italics = communication from authors

CONTRIBUTIONS OF AUTHORS

The first (AJA) and second (NM) author contributed equally to the review.

AJA: screening, data extraction, writing of review, 'Risk of bias' assessment.

NM: searches, screening, data extraction, 'Risk of bias' assessment, 'Summary of findings' table with GRADE, writing of review.

JM: 'Rrisk of bias' tables.

CT: 'Risk of bias' tables.

OO: Screening, data extraction.

CF: Reviewed manuscript, advised on text messaging interventions

NS: screening, extraction and consulting on design and methods.

JPC: arbitration of disagreement, consulting on design and methods.

PP: proposal, writing, arbitration of disagreement, consulting on design and methods.

DECLARATIONS OF INTEREST

AJA: nothing to declare.

NM: nothing to declare.

JM: nothing to declare.

CT: has collaborated with Bristol Myers Squibb and Pfizer to provide expert testimony and lectures. These have been unrelated to the subject matter of this review.

OO: nothing to declare.

CF: I am a co-applicant on a global health MRC UK grant and have worked on the development of interventions for Colombia and the UK on the topic of SMS as intervention to improve adherence to medications in secondary prevention of cardiovascular disease.

NS: nothing to declare.

JPC: I am a co-applicant in two grants (one from UK and one from Colombia) in the topic of SMS as intervention to improve adherence to medications in secondary prevention of cardiovascular disease.

PP: I am the principal investigator for a study developing and piloting an mHealth intervention to increase adherence for cardiovascular secondary prevention interventions.

SOURCES OF SUPPORT

Internal sources

• No sources of support supplied

External sources

• This project was supported by the National Institute for Health Research via Cochrane Infrastructure funding to the Cochrane Heart Group. The views and opinions expressed therein are those of the authors and do not necessarily reflect those of the Systematic Reviews Programme, NIHR, NHS or the Department of Health, UK.

DIFFERENCES BETWEEN PROTOCOL AND REVIEW

Due to the heterogeneity between the studies with respect to participants, methods and outcome measures, we did not pool the results in a meta-analysis but describe the results in narrative form.

INDEX TERMS

Medical Subject Headings (MeSH)

*Reminder Systems; *Text Messaging; Cardiovascular Diseases [*prevention & control]; Cell Phone; Medication Adherence [*statistics & numerical data]; Multimedia; Randomized Controlled Trials as Topic; Secondary Prevention [*methods]

MeSH check words

Humans